

وزارة التعليم Ministry of Education

SINGUES 4 Class

English Language

Elementary Stage
Fifth Elementary Grade
Second Semester

اللغة الإنجليزية

المرحلة الابتدائية الصف الخامس الابتدائي الفصل الدراسي الثاني



Kingdom of Saudi Arabia



KSA - Edition



H. Q. Mitchell - Marileni Malkogianni

English Language

Elementary Stage Fifth Elementary Grade Second Semester

اللغة الإنجلي

المرحلة الابتدائية الصف الخامس الابتدائي الفصل الدراسي الثاني



Track list for Student's CD/CD-ROM

Track	ı	Module	Activity	Track	۲	lodule	Activity
1		Titles		43	2	Project	2. Present your month
2	1	Phonics frog - prince	1. Listen and say	44	2	Phonics revision	1. Listen and say
3	1	Phonics frog - prince	2. Listen and chant	45	2	Smart Time 2	1. Listen and repeat
4	1	Phonics frog - prince		46	2	Smart Time 2	2. Look and listen
		(Workbook)	1. Listen, say and circle	47	3	Phonics sp oon - sn ake	1. Listen and say
5	1	Phonics frog - prince		48	3	Phonics sp oon - sn ake	2. Listen and chant
		(Workbook)	2. Listen and number	49	3	Phonics sp oon - sn ake	
6	1	Phonics frog - prince				(Workbook)	1. Listen, say and circle
		(Workbook)	3. Listen, say and write	50	3	Phonics sp oon - sn ake	
7	1	A chant	Vocabulary			(Workbook)	2. Listen and number
8		A chant	1. Listen and match	51	3	Phonics sp oon - sn ake	
9		Smart kids	Vocabulary			(Workbook)	3. Listen, say and
10	1	Smart kids	1. Look and listen				complete
11		Comic	Vocabulary	52		A chant	Vocabulary
12		Comic	1. Look and listen	53		A chant	1. Listen and match
13		Let's play	Vocabulary	54		Smart kids	Vocabulary
14		Phonics br ush - dr ess	1. Listen and say	55		Smart kids	1. Look and listen
15	-	Phonics br ush - dr ess	2. Listen and chant	56	_	Comic	Vocabulary
16	1	Phonics br ush - dr ess		57		Comic	1. Look and listen
		(Workbook)	1. Listen, say and circle	58		Let's play	Vocabulary
17	1	Phonics br ush - dr ess		59		Phonics sm all - sw im	1. Listen and say
	_	(Workbook)	2. Listen and number	60		Phonics small - swim	2. Listen and chant
18	1	Phonics br ush - dr ess	2.11.	61		Phonics small - swim (Workbook)	_
4.0		(Workbook)	3. Listen and say	62		Phonics sm all - sw im (Workbook)	
19		Story time	1. Look and listen	63		Story time	1. Look and listen
20		Project	1. Listen and read	64 CF	_	Revision	1. Listen and number
21		Phonics revision	1. Listen and say	65		Project	1. Listen and read
22 23		Smart Time 1 Phonics cr isps - gr apes	Look and listen Listen and say	66 67		Phonics revision Smart Time 3	 Listen and say Listen and read
24		Phonics cr isps - gr apes	Listen and sag Listen and chant	68		Phonics fl ag - sl eep	1. Listen and say
25		Phonics cr isps - gr apes	2. Listeri dila criditi	69		Phonics flag - sleep	Listen and chant
23	_	(Workbook)	1. Listen, say and circle	70		Phonics fl ag - sl eep (Workbook)	1. Listen, say and circle
26	2	Phonics cr isps - gr apes	1. Listeri, sag arra errete	71		Phonics fl ag - sl eep (Workbook)	2. Listen and number
20	-	(Workbook)	2. Listen and match	72		Phonics flag - sleep (Workbook)	3. Listen, say and
27	2	Phonics cr isps - gr apes					complete
		(Workbook)	3. Listen, say and write	73	4	A chant	Vocabulary
28	2	A chant	Vocabulary	74	4	A chant	1. Listen and write
29	2	A chant	1. Look and write	75	4	Smart kids	Vocabulary
30	2	Smart kids	Vocabulary	76	4	Smart kids	1. Look and listen
31	2	Smart kids	1. Look and listen	77	4	Our world	Vocabulary
32	2	Our world	Vocabulary	78	4	Our world	1. Look and listen
33	2	Our world	1. Look and listen	79	4	Let's play	Vocabulary
34	2	Let's play	Vocabulary	80	4	Let's play	1. Look and listen
35	2	Let's play	1. Listen and say	81	4	Phonics bl ack - i gl oo	1. Listen and say
36	2	Let's play	2. Listen and say	82	4	Phonics bl ack - i gl oo	2. Listen and chant
37	2	Phonics st ar - tr ee	1. Listen and say	83	4	Phonics bl ack - i gl oo (Workbook)	1. Listen, say and circle
38	2	Phonics st ar - tr ee	2. Listen and chant	84	4	Phonics bl ack - i gl oo (Workbook)	2. Listen and match
39	2	Phonics st ar - tr ee		85	4	Story time	1. Look and listen
		(Workbook)	1. Listen, say and circle	86	4	Project	1. Listen and read
40	2	Phonics st ar - tr ee		87	4	Phonics revision	1. Listen and say
		(Workbook)	2. Listen and number	88	4	Smart Time 4	1. Listen and repeat
41	2	Story time	1. Look and listen	89	4	Smart Time 4	2. Look and listen
42	2	Revision	3. Listen and number				



Track list for Student's CD/CD-ROM


Phonics 1. My favourite food 5 frog - prince brush - dress crisps - grapes star - tree 3. At work 33 spoon - snake small - swim flag - sleep black - igloo Picture Dictionary...... 60 Workbook **Phonics** frog - prince 1. My favourite food 76 brush - dress crisps - grapes 2. On time 88 star - tree 3. At work 100 spoon - snake small - swim 4. People 112 flag - sleep black - igloo Board game (modules 1-4)...... 122

Cut-outs...... 124



Phonics frog - prince

1 Listen and say.









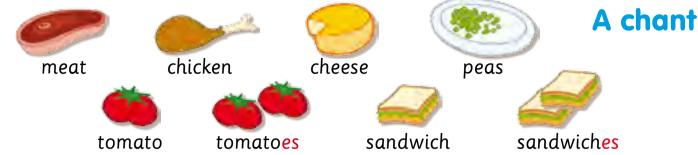
A friend

I'm a princess.
And I've got a friend.
It is a frog.
Its name is Bob.

I am a prince.
And I've got a friend.
It has got fruit.
It is very cute!

My favourite food (





1 Listen and match. What's your favourite food?



/I don't like meat. I don't like chicken. I like rice. It is nice.

I like sandwiches.
They are good.
With tomato and cheese
They're my favourite food.



2 Look at activity 1 and complete.

You like





You don't like _____ and _____. You like _____

3 Look at activity 1 and say.

I like meat. I don't like cheese.



Look!

I like sandwiches. You like rice.
I don't like meat.
You don't like cheese.

don't = do not















crisps

soup

tea

beans

milk

orange juice





I like orange juice. Do you like orange juice?

No, I don't. I like milk.

1







Look!

Do you like milk? < Yes, I do. No, I don't.

don't = do not

I like crisps. They're salty.
I like apple juice. It's sweet.

I don't like this soup. It's cold.
I don't like this tea. It's hot.

I don't like this orange juice. It's sour.

2 What do they like? Look at activity 1 and write.



1.

2.



3.

3 Look and write / for 'l like'
or X for 'l don't like.'
Then ask and answer.

Do you like dates?

Yes, I do.









vegetables



sweets



lemonade



salad



Look and listen.



Good for you







Do you want a chocolate?



Look!

I want fruit. I don't want a lemonade.

don't = do not

Do you want a salad? <

Yes, I do. / Yes, please. No, I don't. / No, thanks.

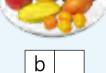
Look at activity 1 and write.

lemonade chocolate fruit vegetables sweets

Good for you	Bad for you
	lemonade

Listen and tick ((

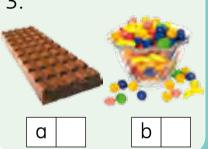




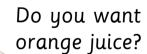
a



3.



Look at activity 3. Ask and answer in groups of three.



a

No, thanks. I don't want orange juice now.

Yes, please. I like orange juice.



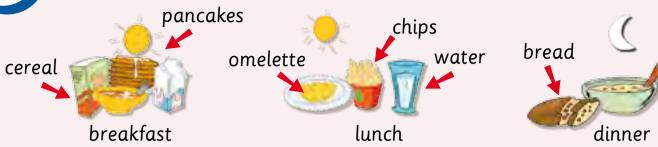






What do you

have for



I have cereal

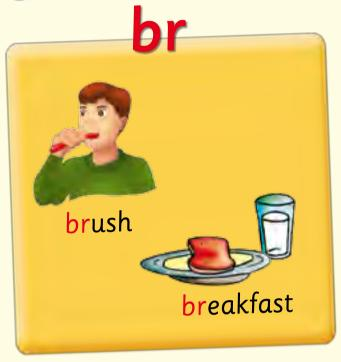
with milk.

1 Look and listen. Then ask and answer.

breakfast?		
What do you have for	Me	My friend
breakfast?		
lunch?		
dinner?		

Phonics brush - dress

1 Listen and say.









In the morning


Your dress is on the chair.
Eat your breakfast.
Brush your teeth and
Brush your hair!

Eat your bread.
Eat your fruit.
Drink your milk.
It's good for you!



Good for you vs Bad for you









Revision 1

Look and write. sandwiches chicken salad meat cheese tomatoes rice peas 1. I like ______. 1. I don't like ______. 2. I like ______. 2. I don't like ______. 3. I like _____ and ____. 3. I don't like ____ and ____. 2) Listen and tick (🗸). 2. chicken? Read and complete. I like I don't like You like You don't like 3. Yes, I do. Do you like 4. salad. milk. 2. 5. chocolate ice cream. fruit.

14



Writing tip

We use **and** to join items / ideas.

e.g. For lunch I have a salad **and** orange juice.

We use **or** to introduce another possibility.

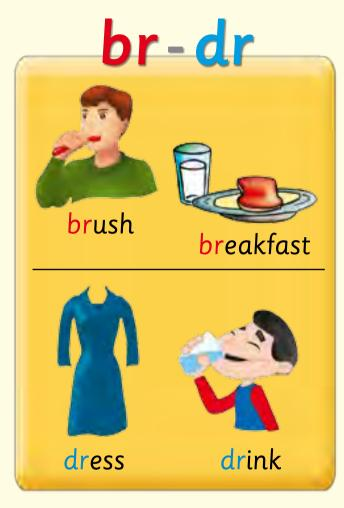
e.g. For dinner I have a salad **or** soup.



Phonics revision







Listen and say. Then circle.










dr br









SMart Time 1

My breakfast





My name is Jameel.
I'm from the KSA.
For breakfast I have eggs, bread with jam, and tea or milk. I sometimes have dates, too!
It's my favourite breakfast!





My name is Carlos.

I'm from Brazil.

I have fruit for breakfast. I like grapes and bananas but my favourite fruit is acai.

I love acai juice!



Acai = A Brazilian fruit

2 Read and write J for Jameel or C for Carlos.


- 1. I like grapes and bananas.
- 2. I have eggs for breakfast.
- 3. I have bread with jam for breakfast.

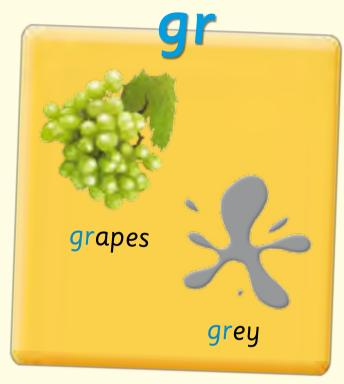
- 4. I have tea or coffee for breakfast.
- 5. I love *acai* juice.



Phonics crisps - grapes

Listen and say.









The crocodile and the crab

Look at the crocodile! It's green and grey. It has got crisps. What a nice day!

Look at the crab! The orange crab. It has got grapes, grapes and dates!











Sunday

Monday

Tuesday









A chant

Wednesday Thursday Friday Saturday



Look and write. Then listen and chant.





My favourite day

Sunday, Monday I go to school Tuesday, Wednesday Are really cool Thursday, Thursday Is my favourite day Friday, Saturday I play all day.



It's Friday! It's Friday!

Let's go to the park and play all day!

Sunday, _____, Tuesday,

_, Thursday,

_____, Saturday!





It's Friday. Let's go to the park.

Ask and answer.



What day is it today?

What's your favourite day?



Tuesday.

Friday.











evening















Look!

What's the time? It's nine o'clock. morning (12am-12pm) afternoon (12pm - 6pm)

evening (after 6pm)

It's twelve o'clock. It's one o'clock.

2 Look at activity 1 and circle Yes or No.

1. Salim and Alex are at the park.

2. In picture 1 it's Thursday.

3. In picture 3 it's 10 o'clock.

4. It's Friday. Salim and Alex don't have school. Yes No

3 Listen and draw.









No

4 Read and circle.

1. It's 8 o'clock. (8am) Good morning. / Good afternoon.

2. It's 4 o'clock. (4pm) Good night. / Good afternoon.

3. It's 11 o'clock. (11pm) Good morning. / Good night.

4. It's 8 o'clock. (8pm) Good evening. / Good morning.

5) Make a clock. Then play. 📀









get up







do my homework

ao to school

ao home





around the world

Hassan is from Riyadh, Saudi Arabia. Brian is from Sydney, Australia. What do they do every day?





Hassan: I get up at 6 o'clock. I get up at 8 o'clock. **Brian:**

What do you have for breakfast? Hassan: I have cereal with milk. I have an omelette and **Brian:**

orange juice.

What time do you go to school?

Hassan: I go to school at 7 o'clock. I go to school at 8 o'clock. **Brian:**



What time do you go home?

Hassan: I go home at 2 o'clock. I go home at 3 o'clock.

What time do you go to bed on Tuesday?

Hassan: I go to bed at 9 o'clock. I go to bed at 10 o'clock.

What time do you go to bed on Thursday?

Hassan: I go to bed at 11 o'clock

on Thursday.

I go to bed at 10 o'clock **Brian:**

on Thursday.



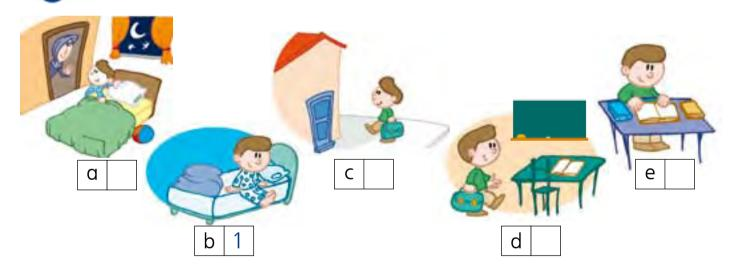
Look!

What time do you get up?
I get up at seven o'clock.
I get up at ten o'clock on Friday.

2 Look at activity 1 and tick (✓).

	Hassan	Brian
1. I get up at eight o'clock.		V
2. I go to school at seven o'clock.		
3. I go home at three o'clock.		
4. I go to bed at nine o'clock on Tuesday.		
5. I go to bed at ten o'clock on Thursday.		

3 Listen and number (1-5).



4) Ask and answer.



Let's play

fifth fourth

first

2nd second

third

7th seventh

8th eighth

May is the fifth month of the year. It's in spring.

Look!

9th **10th** ninth

11th tenth eleventh

6th

sixth

12th twelfth

1) Listen and say.



	January												
Sun	Mon	Tue	Wed	Thu	Fri	Sat							
				1	2	3							
4	5	6	7	8	9	10							
11	12	13	14	15	16	17							
18	19	20	21	22	23	24							
25	26	27	28	29	30	31							

	February											
Sun	Mon	Tue	Wed	Thu	Fri	Sat						
1	2	3	4	5	6	7						
8	9	10	11	12	13	14						
15	16	17	18	19	20	21						
22	23	24	25	26	27	28						

	March													
Sun	Mon	Tue	Wed	Thu	Fri	Sat								
1	2	3	4	5	6	7								
8	9	10	11	12	13	14								
15	16	17	18	19	20	21								
22	23	24	25	26	27	28								
29	30	31												

April										
Sun Mon Tue Wed Thu Fri Sat										
			1	2	3	4				
5	6	7	8	9	10	11				
12	13	14	15	16	17	18				
19	20	21	22	23	24	25				
26	27	28	29	30						

	May											
Sun	Mon	Tue	Wed	Thu	Fri	Sat						
					1	2						
3	4	5	6	7	8	9						
10	11	12	13	14	15	16						
17	18	19	20	21	22	23						
24	25	26	27	28	29	30						
31												

June											
Sun	Mon	Tue	Wed	Thu	Fri	Sat					
	1	2	3	4	5	6					
7	8	9	10	11	12	13					
14	15	16	17	18	19	20					
21	22	23	24	25	26	27					
28	29	30									
_	29	30									

July										
Sun	Mon	Tue	Wed	Thu	Fri	Sat				
			1	2	3	4				
5	6	7	8	9	10	11				
12	13	14	15	16	17	18				
19	20	21	22	23	24	25				
26	27	28	29	30	31					

August												
Sun	Mon	Tue	Wed	Thu	Fri	Sat						
						1						
2	3	4	5	6	7	8						
9	10	11	12	13	14	15						
16	17	18	19	20	21	22						
23	24	25	26	27	28	29						
30	31											

Sun	Mon	Tue	Wed	Thu	Fri	Sat
		1	2	3	4	5
6	7	8	9	10	11	12
13	14	15	16	17	18	19
20	21	22	23	24	25	26
27	28	29	30			

October								
Sun	Mon	Tue	Wed	Thu	Fri	Sat		
				1	2	3		
4	5	6	7	8	9	10		
11	12	13	14	15	16	17		
18	19	20	21	22	23	24		
25	26	27	28	29	30	31		

Sun Mon Tue Wed Thu Fri Sat										
1	2	3	4	5	6	7				
8	9	10	11	12	13	14				
15	16	17	18	19	20	21				
22	23	24	25	26	27	28				
29	30									

December									
Sun	Mon	Tue	Wed	Thu	Fri	Sat			
		1	2	3	4	5			
6	7	8	9	10	11	12			
13	14	15	16	17	18	19			
20	21	22	23	24	25	26			
27	28	29	30	31					

Listen and say.



December January February



March **April** May



June July **August**



September October November

3) Look and listen. Then play.



It's the tenth month of the year. It's in autumn.





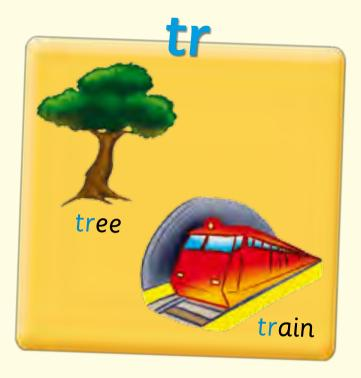
It's October!

Phonics

star - tree

1 Listen and say.









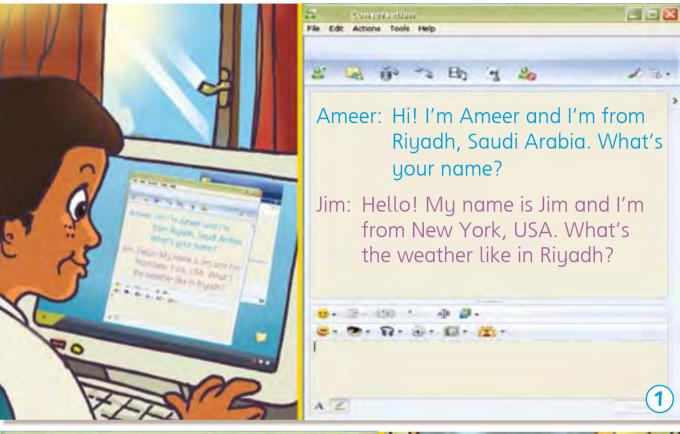
Lee and me

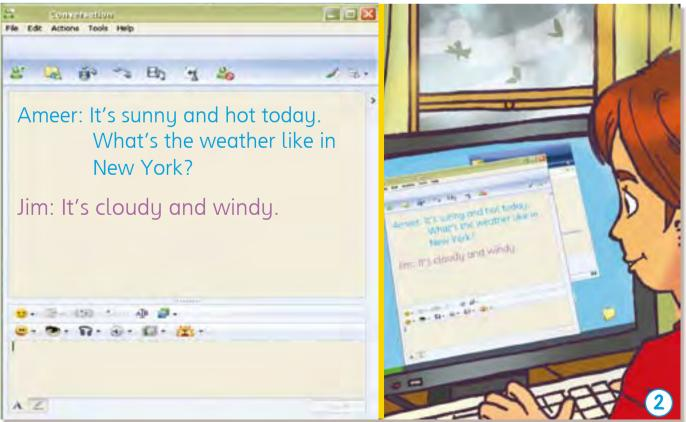
Hey, Lee! Hey, Lee! Climb the tree! How many stars can you see? One, two, three!

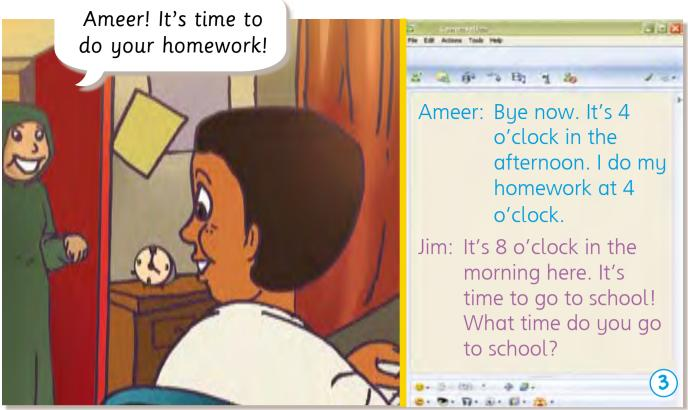
Oh, no! Oh, no! Stop train! Stop train! There is my uncle Victor My uncle Victor!

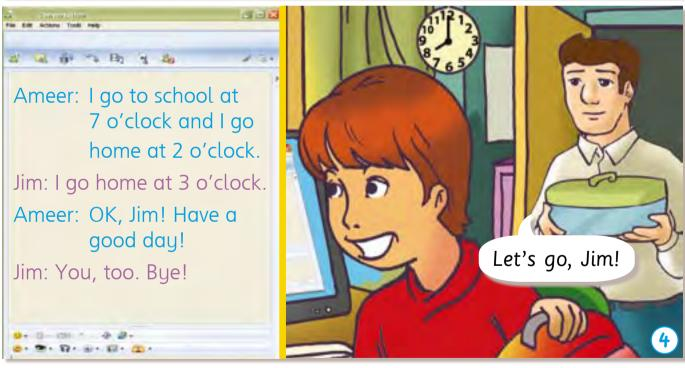


1) Look and listen. What's the time









2 Read and write T for True or F for False.

- 1. Picture 1: Jim is from New York and Ameer is from Saudi Arabia.
- 2. Picture 2: It's cloudy and windy in Riyadh.
- 3. Picture 3: It's 4 o'clock in the afternoon in New York.
- 4. Picture 4: It's 8 o'clock in the evening in Riyadh.

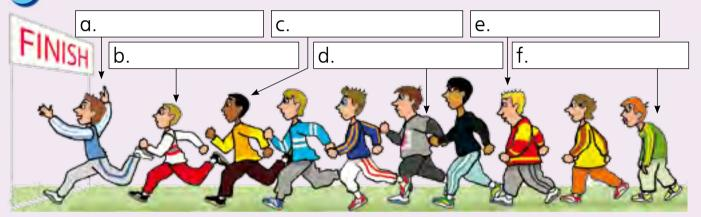
Revision 2

1) Look and write.



- 1. _____ is the second month of the year.
- 2. _____ is the fifth month of the year.
- 3. _____ is the seventh month of the year.
- 4. _____ is the tenth month of the year.
- 5. _____ is the twelfth month of the year.

2) Write the ordinals.



3 Listen and number (1-4).



- 4) Look at activity 3 and write. go home get up go to school go to bed
- 1. I _____ at seven o'clock.
- 2. I _____ at eight o'clock.
- 3. I _____ at four o'clock.
- 4. I _____ at nine o'clock.

Project

Make a calendar.
Use the cut-out on page 125.





2 Present your month.

May is the fifth month of the year. It has got thirty-one days. It's sunny in May. It's spring. I like spring. July is the seventh month of the year. It has got thirty-one days. It's hot in July. It's summer. I like summer.



Writing tip





- with names, e.g. Salim.
- with the days of the week, e.g. Monday.
- with the months, e.g. July.
- at the beginning of a sentence, e.g. It's nine o'clock.
- with the word 'I', e.g. I go to school at 8 o'clock.



Phonics revision

Listen and say.





Listen and say. Then circle.



cr gr



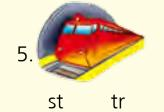
cr gr



cr gr



gr cr



6.



7.

st tr



st tr

Smart Time 2

1) Listen and repeat.











arts and crafts

camel race

ice fishing

ice sledding

snowman



Look and listen.



Festivals





Kingdom of Saudi Arabia

The Al-Janadriyah Festival is in Riyadh. It's for two weeks. At the festival you can find arts and crafts and you can see camel races. Almost 2,000 camels and riders take part in these races. It's great!



Korea

The **Ice Festival** in Korea is in January. It's a winter festival. It's very cold, but some people swim. You can go ice fishing, ice sledding, play ice football and make snowmen! There are a lot of fish restaurants there, too!


- Read and write S for the Kingdom of Saudi Arabia or K for Korea.
- 1. The festival is in Riyadh.
- 2. It's a winter festival.
- 3. You can go ice fishing.
- 4. You can see camels.
- 5. There are fish restaurants.



Phonics spoon - snake

1 Listen and say.









The snake and the spider

The snake and the spider are on a big spoon.

It's five o'clock in the afternoon!

The snake is green The spider is black They have a snack At five o'clock every afternoon!

Afworls





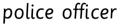








A chant



teacher

waiter

doctor

work

Listen and match. Then, say. 📀







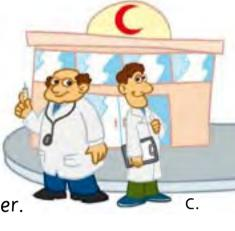
Where do you work?

I work in a restaurant. I'm a waiter. I'm a waiter.

You work in a school. You're a teacher. You're a teacher.

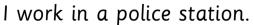
He works in a police station. He's a police officer, a police officer.

They work in a hospital. They're doctors. They're doctors.









Look!

I work in a school. He works in a school. She works in a school. They work in a school.

You're a police officer.









Smart kids







farmer

feed the animals

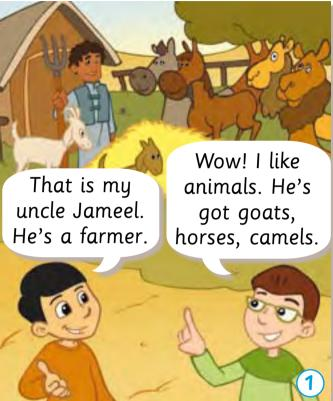
wash

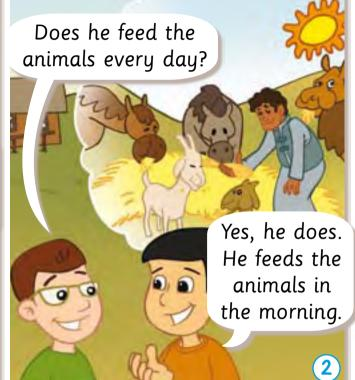
cook

chef














Look!

Do you cook every day?

Does he feed the animals?

Does she work in a school?

Do they have breakfast every day? Yes, they do. / No, they don't.

Yes, I do. / No, I don't.

Yes, he does. / No, he doesn't.

Yes, she does. / No, she doesn't.

do - does wash - washes go - goes

every day - in the morning / afternoon / evening - at night

2	Read,	look	at	activity	1	and	answei
---	-------	------	----	----------	---	-----	--------

Yes, he does. No, he doesn't.

- 1. Does Alex like animals?
- 2. Does Jameel feed the animals in the evening?
- 3. Does Jameel wash the horses in the afternoon?
- 4. Does Jameel cook?

Listen and number (1-4).









Play. Use the cut-outs on page 127.

Does he cook?

Is he a chef?

Yes, he does.

Yes, he is.














fix cars


taxi driver

drive













Look! I don't drive a taxi. He doesn't fix cars. She doesn't feed the animals. They don't cook.

don't = do notdoesn't = does not

fix - fixes

2) Look at activity 1 and tick (\checkmark).

1.	

Is her father a driver?

Yes, he is.

No, he isn't.



Does he drive a bus?

Yes, he does.

No, he doesn't.



Does he fix cars? Yes, he does.

No, he doesn't.



Do they wash cars?

Yes, they do.

No, they don't.

Read and circle.

- 1. He don't / doesn't drive a car.
- 2. I don't / doesn't like milk.
- 3. The children **don't / doesn't** go to school on Friday.
- 4. She **don't** / **doesn't** get up at 7 o'clock in the morning.
- 5. We **don't / doesn't** feed the animals in the afternoon.
- 6. The parrot **don't / doesn't** eat chocolate.

Choose, ask and answer.



Does you	u ur mother ur father ur brother ur sister	get up at o'clock go to school at o'clock have breakfast in the morning drive a car cook fix cars work in a	?
----------	--	---	---

Do you get up at 8 o'clock?

No, I don't get up at 8 o'clock. I get up at 7 o'clock.

















zookeeper

clean

cage

pilot

airport



Look and listen. Then, play. 📀



fly - flies

What time does Mr Ahmed get up?



At 7 o'clock.

Mr Ahmed



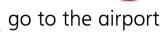








get up



fly his plane













go to bed











clean the cages and feed the animals











Ask and answer.



What time does your father get up?

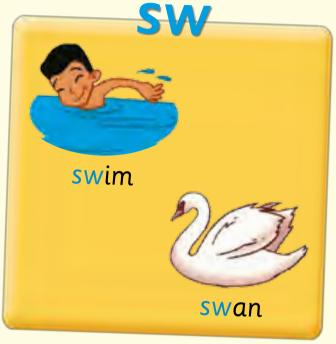
He gets up at 7 o'clock.

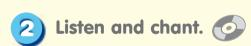


Phonics small - swim

1 Listen and say.









Jim and the swan

Look at the boy!

His name is Jim

He's got a small swan


The swan can swim!

Look at the swan!
Its name is Nyles
The swan flies away
And the boy smiles!




1 Look and listen.

Where's the monkey?











2 Look at activity 1 and write Yes or No.

- 1. Mr Abdullah is a zookeeper. _____
- 2. Tom feeds the animals.
- 3. Tom cleans the cages in the morning. _____
- 4. Monkeys don't eat meat, but they eat fruit. _____
- 5. The monkey can climb the tree. _____
- 6. The children have got vegetables for the monkey. _____

Revision 3

1) Listen and number (1-6).









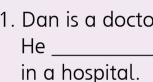




Look and write. cooks fly works

fixes







He _____ mechanic. He cars.



1. Dan is a doctor. 2. Kevin is a 3. Tod is a chef. 4. Paul and Jim He in a restaurant.



are pilots. They _____ planes.

Read and complete. Do Does don't doesn't

- 1. My father _____ drive a bus. He drives a taxi.
- 2. Hassan and John are zookeepers. They _____ feed the animals in the afternoon. They feed them in the morning.
- 3. I _____ like cereal with milk for breakfast. I like bread with jam and orange juice.
- _____ your uncle work in a hospital? 4. Ali:


Karim: No, he doesn't. He works in a school.

5. **Fatima:** _____ you do your homework in the afternoon?

Reema: Yes, I do.

Project





Writing tip

Word order

In English, we always put the subject of a sentence **before** the verb.


subject + verb

e.g. He gets up at 7 o'clock. He works in a restaurant.




Phonics revision

1 Listen and say.









Smart Time 3

1 Listen and read. Then write a-d.

What am I?



I like food.
My favourite food is pasta. Here, I am in the kitchen of my restaurant. It's a great restaurant.



I like cars. Here, I am at my workshop. There are a lot of cars here. I fix cars every day.



I work in a school. Here, I am in my classroom with my students. I love my job.



I love animals. Here, I am on my farm. I feed my animals in the morning. I wash them in the afternoon. I go home at 8 o'clock.





Phonics flag - sleep









The small bird

The small bird can fly.
It's on the flower.
It's in the bag.
Look! It's on the flag!

The small bird can fly
It's on the bed.
It's in the slippers
with the white sheep
Sleep, small bird, sleep!

Kepple







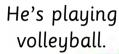


A chant

He's playing basketball.

He's playing football.

He's playing tennis.





Mike

1) Listen and write. Then say.





I'm playing basketball in the sun At the playground today I'm playing, playing, playing At the playground, hurray!

Where's Paul? Where's Paul? He's playing basketball.

Where's Mike? Where's Dennis? They're playing tennis.

Where's Ameer? Where's Ameer? He's playing volleyball.

Where's Saud? Where's Saud? He's playing volleyball, too.





Look at activity 1 and say.

Paul

Mike is playing tennis.



Look!

I'm playing basketball. He's playing football. She's playing a board game. They're playing volleyball.

l'm = l amHe's = He isShe's = She isThey're = They are













wear

trainers gl

glasses jeans


gloves











jacket scarf

Look!

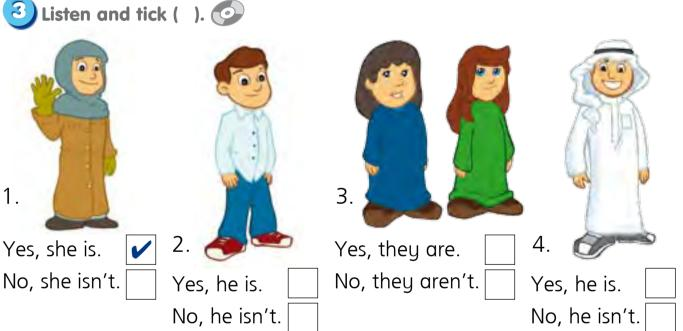
Are you wearing a scarf? Is he wearing gloves? Is she wearing a dress? Are they wearing jeans?

Yes, I am. / No, I'm not. Yes, he is. / No, he isn't. Yes, she is. / No, she isn't. Yes, they are. / No, they aren't.

Look at activity 1 and choose.

- 1. Is Ali playing football in picture 1?
 - a. Yes, he is.
 - b. No, he isn't.
- 2. Is Ali wearing a blue shirt in picture 2?
 - a. Yes, he is.
 - b. No, he isn't.

- 3. Is Ali wearing white trainers?
 - a. Yes, he is.
 - b. No, he isn't.
- 4. Are Salim and Alex wearing white trainers?
 - a. Yes, they are.
 - b. No, they aren't.





Is he wearing jeans?

Is he wearing blue trainers?

It's Jamal.











He's reading.

table tennis.

They're playing hide and seek.





This is Tom. He isn't playing tennis. He's playing table tennis. He's wearing a blue shirt. He isn't wearing blue trousers. His trousers are black.



This is Sarah with her sister. They aren't playing. They are reading a book.



Hasna and Kelly are friends. They are playing hide and seek. Hasna is wearing a pink hat and a pink jacket. Kelly isn't wearing a hat. She's wearing a green jumper.

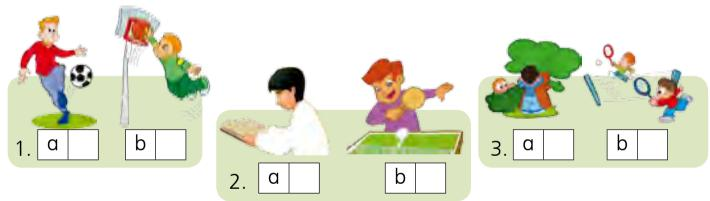
Look!

I'm not playing table tennis.
You aren't playing tennis.
He isn't playing hide and seek.
She isn't reading a book.
They aren't playing football.

I'm not = I am not You aren't = You are not He isn't = He is not She isn't = She is not They aren't = They are not

Read activity 1 and tick ().	Tom	Hasna and Kelly	Sarah and her sister
1. They're reading a book.			V
2. He isn't wearing blue trousers.			
3. They aren't playing.			
4. He's playing table tennis.			
5. They're playing hide and seek.			





4) Play. Use the cut-outs on page 129.















Whose coat is this? It's Fatima's.
Whose socks are these? They're Ali's.





Phonics black - igloo







2 Listen and chant.



In the igloo

Look at Ralph
He's in the igloo
He's wearing his gloves
and his black scarf.


Look at the children
Kelly and Sue.
They're under the blanket.
The blanket is blue.




1 Look and listen.

I DON'T LIKE SPORTS







Omar doesn't like football. He isn't very good



2 Read and circle the correct word/s.

- 1. Picture 1: It's **Friday / Saturday** afternoon.
- 2. Picture 2: The children are playing football / basketball.
- 3. Picture 2: Ali / Omar is playing.
- 4. Picture 3: Omar likes / doesn't like football.
- 5. Picture 4: Omar is / isn't very good at football.

Revision 4

Read, look and write.





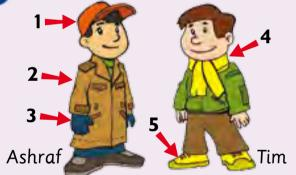






- 1. They aren't playing hide and seek. They aren't playing volleyball. They're playing | c | basketball
- 2. They aren't playing basketball. They aren't playing hide and seek. They're playing
- 3. He isn't reading a book. He's playing
- 4. He isn't playing table tennis. He's reading
- 5. They aren't playing volleyball. They aren't playing basketball. They're playing

Look at the pictures and spot the differences. Then write.



1→	4
2	
	5
Ashraf 🕳 🖺	Tim

- 1. Ashraf is wearing an orange hat. 1. Ashraf is wearing a blue hat.
- 3. _____
- 5.

- 3) Read and circle.
- 1. Is she wearing a dress? Yes, she is. / No, she isn't.
- 3. Is she wearing a hat? Yes, she is. / No, she isn't.



2. Is he reading a book? Yes, he is. / No, he isn't.

5. _____

4. Is he playing tennis? Yes, he is. / No, he isn't.



Project



Writing tip

We use **adjectives** to make sentences more interesting. Adjectives go before nouns. The order of the adjectives is:

size + colour + noun

e.g. a long, pink skirt



Phonics revision











fl sl



fl sl



fl sl



fl sl



bl gl



bl gl



bl gl



bl gl

SMart Time 4

Listen and repeat.









T-shirt

shorts

kick the ball





Famous football players



YASSER AL-OAHTANI

This is Yasser Al-Qahtani. He's from the KSA. In this picture, he's playing football. He's wearing a white and green T-shirt. His shorts are white and green, too. He's wearing white and green socks and white trainers. He is a great football player.



MOHAMMED ABOUTRIKA

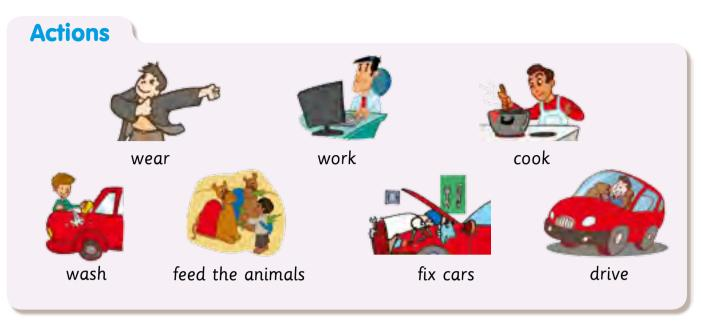
This is Mohammed Aboutrika. He is from Egypt. In this picture, he's kicking the ball. He's wearing a red T-shirt and white shorts. He's wearing black and white socks and red trainers. He is very fast.


- Read and write Y for Yasser Al-Qahtani, M for Mohammed Aboutrika or B for Both.
- 1. He is a football player.
- 2. He is wearing a red T-shirt.
- 3. He is wearing white and green shorts.

4. He is	wearing	white
and g	reen soo	cks.

5. He is wearing red trainers.

Pieture Vietlonary





Everyday activities

















get up

brush

do my homework

go home

clean

go to bed go to school sleep

Ordinals

1st first

2nd second 3rd third

4th fourth 5th fifth

6th sixth

7th seventh

eighth

ninth

tenth eleventh

twelfth

Jobs \













teacher



farmer



waiter



zookeeper



doctor



taxi driver

chef



mechanic

pilot

police officer







coat



jacket



socks





Clothes













abaya



pyjamas

slippers

gloves

trainers



Days of the week















Sunday

Monday

Tuesday

Wednesday

Thursday

Friday

Saturday

Months

January									
Sun Mon Tue Wed Thu Fri Sa									
				1	2	3			
4	5	6	7	8	9	10			
11	12	13	14	15	16	17			
18	19	20	21	22	23	24			
25	26	27	28	29	30	31			

February									
Sun	Mon	Tue	Wed	Thu	Fri	Sat	1		
1	2	3	4	5	6	7	1		
8	9	10	11	12	13	14	1		
15	16	17	18	19	20	21			
22	23	24	25	26	27	28			

	March								
Sun	Mon	Tue	Wed	Thu	Fri	Sat			
1	2	3	4	5	6	7			
8	9	10	11	12	13	14			
15	16	17	18	19	20	21			
22	23	24	25	26	27	28			
29	30	31							

April								
Sun	Mon	Tue	Wed	Thu	Fri	Sat	1	
			1	2	3	4	1	
5	6	7	8	9	10	11		
12	13	14	15	16	17	18		
19	20	21	22	23	24	25		
26	27	28	29	30				

	May								
Sun	Mon	Tue	Wed	Thu	Fri	Sat	1		
					1	2	1		
3	4	5	6	7	8	9	1		
10	11	12	13	14	15	16			
17	18	19	20	21	22	23			
24	25	26	27	28	29	30			
31									
							J		

	June								
Sun	Mon	Tue	Wed	Thu	Fri	Sat			
	1	2	3	4	5	6			
7	8	9	10	11	12	13			
14	15	16	17	18	19	20			
21	22	23	24	25	26	27			
28	29	30							

July								
Sun	Mon	Tue	Wed	Thu	Fri	Sat		
			1	2	3	4		
5	6	7	8	9	10	11		
12	13	14	15	16	17	18		
19	20	21	22	23	24	25		
26	27	28	29	30	31			

August									
Sun	Sun Mon Tue Wed Thu Fri Sat								
						1			
2	3	4	5	6	7	8			
9	10	11	12	13	14	15			
16	17	18	19	20	21	22			
23	24	25	26	27	28	29			
30	31								

September							
Sun	Mon	Tue	Wed	Thu	Fri	Sat	
		1	2	3	4	5	
6	7	8	9	10	11	12	
13	14	15	16	17	18	19	1
20	21	22	23	24	25	26	1
27	28	29	30				

October							
Sun	Mon	Tue	Wed	Thu	Fri	Sat	1
				1	2	3	1
4	5	6	7	8	9	10	1
11	12	13	14	15	16	17	
18	19	20	21	22	23	24	
25	26	27	28	29	30	31	
_							1

November										
Sun	Sun Mon Tue Wed Thu Fri Sat									
1	2	3	4	5	6	7				
8	9	10	11	12	13	14				
15	16	17	18	19	20	21				
22	23	24	25	26	27	28				
29	30									

December									
Sun Mon Tue Wed Thu Fri Sat									
		1	2	3	4	5			
6	7	8	9	10	11	12			
13	14	15	16	17	18	19			
20	21	22	23	24	25	26			
27	28	29	30	31			ı		
_									

Seasons









Sports and games

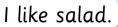




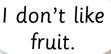


Grammar Boxes

My favourite food







You don't like chocolate ice cream.









Do you like chicken?

Yes, I do.

Do you like chocolate ice cream?

No, I don't.











Do you want a sandwich? < Yes, I do. / Yes, please. No, I don't. / No, thanks.



What do you have for breakfast?
I have cereal with milk and pancakes.



What do you have for lunch?
I have an omelette and chips.



What do you have for dinner?
I have soup.





What day is it? It's Friday.

What's your favourite day? Saturday.



It's Saturday. Let's go to the zoo.



What's the time? It's one o'clock.



What's the time? It's six o'clock.



morning (12am - 12pm)



afternoon (12pm - 6pm)



evening (after 6pm)



night

I get up at seven o'clock on Saturday.

What time do you get up? I get up at seven o'clock.





September is the ninth month of the year. It's in autumn.



February is the second month of the year. It's in winter.



May is the fifth month of the year. It's in spring.



winter: December, January, February



summer: June, July, August



spring: March, April, May



autumn: September, October, November



Present Simple

Affirmative
I work
You work
He works
She works
It works
We work
You work
They work

Negative					
FULL FORMS	SHORT FORMS				
I do not work	I don't work				
You do not work	You don't work				
He does not work	He doesn't work				
She does not work	She doesn't work				
It does not work	It doesn't work				
We do not work	We don't work				
You do not work	You don't work				
They do not work	They don't work				

Questions

Do I work?

Do you work?

Does he work?

Does she work?

Does it work?

Do we work?

Do you work?

Do they work?

Shor	t an	swers

Yes, I do. / No, I don't.

Yes, you do. / No, you don't.

Yes, he does. / No, he doesn't.

Yes, she does. / No, she doesn't.

Yes, it does. / No, it doesn't.

Yes, we do. / No, we don't.

Yes, you do. / No, you don't.

Yes, they do. / No, they don't.

Formation of 3rd Person Singular

I work in a school. – He works in a school.

I wash cars. – He washes cars.

I fix cars. – He fixes cars.

I go to school. – He goes to school.

I fly planes. – He flies planes.

Expressions

every day

in the morning

in the afternoon

in the evening

at night







He feeds the animals in the morning.



Present Progressive

Affirmative					
FULL FORMS	SHORT FORMS				
I am playing	I'm playing				
You are playing	You're playing				
He is playing	He's playing				
She is playing	She's playing				
It is playing	It's playing				
We are playing	We're playing				
You are playing	You're playing				
They are playing	They're playing				

Negative					
FULL FORMS	SHORT FORMS				
I am not playing	I'm not playing				
You are not playing	You aren't playing				
He is not playing	He isn't playing				
She is not playing	She isn't playing				
It is not playing	It isn't playing				
We are not playing	We aren't playing				
You are not playing	You aren't playing				
They are not playing	They aren't playing				

Questions Am I playing? Are you playing? Is he playing? Is she playing? Is it playing? Are we playing? Are you playing? Are they playing?

Short answers
Yes, I am. / No, I'm not.
Yes, you are. / No, you aren't.
Yes, he is. / No, he isn't.
Yes, she is. / No, she isn't.
Yes, it is. / No, it isn't.
Yes, we are. / No, we aren't.
Yes, you are. / No, you aren't.
Yes, they are. / No, they aren't.





7/5 معارف ومهارات اللغة الإنجليزية للصف الخامس الابتدائي

الحد		الفترة Session				الرمز
الأدنى	By the end of grade five students will be able to:	الأولى ادا	الثانية 2nd	الثالثة 3m	الرابعة 41h	Code
	Recognise short and long vowels: (a, /eɪ/ as in "dates", i, /aɪ/ as in "rice", o, /əʊ/ as in	1*	Zno	3"	4"	
х	"rose", ea, /i:/ as in "teacher", ea, /e/ as in "bread", oo, /u:/ as in "food", oo, /u/ as in	v				1/7/5
^	"book", u , /ju:/ as in "computer", u , / Δ / as in "duck").	`				1///3
	Recognise and differentiate between the endings of plural nouns (/s/ as in "cats", /z/					
Х	as in "birds", /ız/ as in "dresses").		∨			2/7/5
	Recognise and produce some English digraphs (ch, /tʃ/ as in "chair", sh, /ʃ/ as in		١.			2/2/5
Х	"sheep", ph, /f/ as in "photo", wh, /w/ as in "white").		۷			3/7/5
,,	Recognise and produce some consonant blends (pl, /pl/ as in "plane", cl, /kl/ as in		v			4/7/5
X	"clap").		_ <u> </u>			4/7/5
	Recognise and produce some English consonant blends (cr, /kr/ as in "crisps", gr,			v	. 🗸	
х	/gr/ as in "green", fr, /fr/ as in "friend", pr, /pr/ as in "prince" (1), bl, /bl/ as in "black",			(1)	(2)	5/7/5
	gl, /gl/ as in glass", fl, /fl/as in "fly", sl, /sl/ as in "sleep") (2).			(1)	(2)	·/
	Recognise and produce some English consonant blends (br, /br/ as in "brown", dr,		V			
х	/dr/ as in "dress", tr, /tr/ as in "tree", st, /st/ as in "star" (1), sp, /sp/ as in "spoon", sn,			(1)	(2)	6/7/5
	/sn/ as in "snake", sm, /sm/ as in "small", sw, /sw/ as in "swim") (2).			(1)	(2)	
X	Ask questions using What, Who, Where.	٧				7/7/5
	Identify irregular plural nouns.	٧	۷			8/7/5
	Use the intensifier very.	٧				9/7/5
Х	Introduce people to each other, e.g. This is Abdullah.	٧				10/7/5
х	Identify and talk about people using the verb to be.	٧				11/7/5
х	Identify and talk about toys, games and classroom objects.	٧				12/7/5
х		٧				13/7/5
х	Identify and talk about rooms/items in a house. Describe location using prepositions of place (in, on, under, next to, between). Describe physical appearance.	٧				14/7/5
х		٧				15/7/5
х	Express possession using the verb to have and my/your/his/her/our.	٧				16/7/5
			V			17/7/5
х	Talk about ability (can/can't).		V			18/7/5
	Describe animals using possessive adjectives (its, their). Talk about ability (can/can't). Ask about number using How many?.		V			19/7/5
	Identify and talk about places in a town and their location using there is, there are		V			20/7/5
	and next to, opposite, between.					20/7/5
X	Talk about the weather.		٧			21/7/5
X	Talk about likes and dislikes.			٧		22/7/5
	Talk about food using want and describe different kinds of food and drink using			٧		23/7/5
	adjectives (e.g. hot/cold/sweet/sour/salty). Make suggestions using Let's.		_	٧		24/7/5
X	Ask about and tell the time (o'clock only).			۷ ۷		25/7/5
X	Identify and talk about the days of the week, months and seasons.			۷ ۷		
	Ask and respond to simple sentences about everyday activities in the Present		_	-	,,	26/7/5
x	Simple tense using the first and second person singular.			٧	٧	27/7/5
	Greet someone politely at different times of the day, e.g. Good			٧		20/7/5
X	morning/afternoon/evening. Say Goodbye/Good night.					28/7/5
X	Identify and talk about different times of the day (morning, afternoon, evening, night).			٧		29/7/5
X	Identify prepositions of time (in, on, at).			٧	٧	30/7/5
	Ask about activities happening at the moment of speaking using the Present				٧	31/7/5
\vdash	Progressive (Affirmative, Negative, Interrogative and short answers).				.,	
x	Identify occupations and talk about what someone does using the Present Simple (Affirmative, Negative, Interrogative and short answers).				٧	32/7/5
	Ask and answer about possession using the Possessive Case and whose.				٧	33/7/5
	Identify and talk about clothes.				٧	34/7/5
х	Follow a short simple text while listening to the audio recording.	V	V	V	٧	35/7/5
Λ	. S. S. & Groot Gringer Cott Miller Hoteling to the dudio recording	_ •				33/7/3

الحد				Session	لفترة on	١	الرمز
الأدنى		By the end of grade five students will be able to:	الأولمى 1st	الثانية 2 nd	الثالثة 3rd	الرابعة #4	Code
X	D0	Read and count cardinal numbers to 100.	٧				36/7/5
	ij	Read and count ordinal numbers from 1st to 10th.			٧		37/7/5
Х	eading	Read and comprehend simple sentences.	٧	٧	٧	٧	38/7/5
X	2	Read simple short illustrated stories.	٧	٧	٧	٧	39/7/5
Х		Spell accurately a small number of high frequency words.	٧				40/7/5
Х		Write short simple words/phrases to complete a paragraph.	٧	٧			41/7/5
Х		Write short simple sentences to convey basic personal information.			٧	٧	42/7/5
Х	p0	Apply basic rules of punctuation (e.g. use capital letters, full stops, commas, question marks).			٧		43/7/5
Х	اظِزا	Write short answers to written questions.	٧	٧	٧	٧	44/7/5
	Writing	Use the definite and indefinite article (a/an, the).		٧			45/7/5
X		Refer to people and things using demonstratives (this/that/these/those).	٧				46/7/5
		Link ideas with commas and and.	٧				47/7/5
		Link ideas with but.		٧			48/7/5
		Link ideas with or.			٧		49/7/5


Workbook

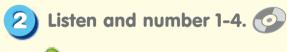




Phonics frog - prince

Listen, say and circle the word that doesn't belong.







a



C



b



d

Listen, say and write the missing letters.





og



ince



____ iend

4.



uit

5.



incess

4) Look and write. Then match the words with the same sound fr or pr.






2. _____








A chant








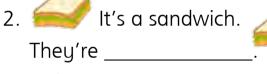




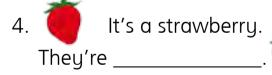


1. It's a tomato. They're _____





3. lt's an orange. They're _____





What's your favourite food?

I don't like _____


Find and circle. Then write.





1. ____ tea





Ε

U

NG

Α







Do you like don't like 2 Read and complete. I do I don't

- 1. I _____ orange juice. It's sour. I like apple juice. It's sweet.
- 2. _____ pasta? Yes, _____. It's my favourite food.
- 3. Do you like the soup? No, ______. It's cold and salty.
- ᢃ) Listen and draw 門 or 🔼. 📀







4) Answer about yourself.

- 1. Do you like soup? _____
- 2. Do you like milk?
- 3. Do you like crisps? _____



1 Look, circle and write.

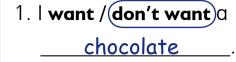
sweets chocolate

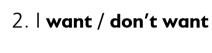
lemonade

fruit











3. | want / don't want



4. I want / don't want a

2 Complete the bubbles.

1. <u>Do you want</u> sweets?

No, I don't / thanks .

2. _____ a salad?

Yes, _____.

3. _____ vegetables?

No, ______.

4. _____ a lemonade?

Yes, ______.

3 Answer about yourself.

1. Do you want a chocolate? ______


2. Do you want a lemonade? ______.

3. Do you want an apple? ______.

4. Do you want a sandwich? _____

1 Look and write.


breakfast vegetables cereal bread pancakes water dinner fish lunch soup



 4.

 5.


 6.



2 Complete the bubbles.

What do you have for breakfast?

I (1) _____ an omelette. I don't like cereal.



Copyright © mm publications

- (2) _____ do you have (3) _____ lunch?
- I (4) _____ meat,

but I (5) _____ have fish. I don't like fish.



- What (6) _____ have for dinner?
 - I (7) ____soup and bread.



Phonics brush - dress

1) Listen, say and circle the word that doesn't belong.



brush
breakfast
drink



2) Listen and number 1-4.

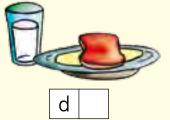








b



3) Listen and say. Then write the missing letters.





1. be ____ oom



2. ____ ush



3. ____ ead



4. ____ eakfast



5. ____ ess



6. ____ ink

4) Find and circle. Then write.

Q	K	E	D	R	0	F	M
В	R	U	S	Н	١	В	D
А	Ε	L	G	K	Ε	R	R
D	А	Н	M	F	J	Ε	ı
С	D	R	Ε	S	S	А	Ν
Ο	В	G	I	Ε	Ν	K	K
Р	S	Н	F	0	Х	F	Υ
J	R	M	Q	Ν	W	А	Z
Κ	Q	S	Р	٧	T	S	А
Т	L	R	U	С	D	Т	В







3. _____

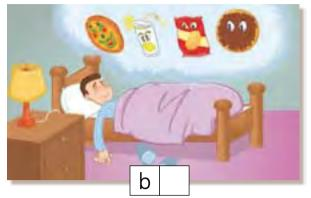





Name Class

1) Listen and put in the correct order.









2 Look and complete.

bad thanks like don't like good Do you want

(1)____ an apple? No, (2)_____.
I (3)_____
fruit. I (4)_____
pizza and chips.

Sweets are
(5)_____ for
you. Vegetables are
(6)_____ for
you.







3 Do you like the story? Choose and colour.









1) Name the items of food and drink.

Then circle the food that doesn't belong.



- 2 Look and write the words. Then answer Yes, I do or No, I don't.
- 1. Do you want



.....?

2. Do you want



_____? _____

3. Do you want



- _____? _____.
- 4. Do you want a



- ? ______.
- 3 Read and choose a or b.
- 1. What's your favourite food?
 - a. Meat with vegetables.
 - b. It's salty.
- 2. Do you like the soup?
 - a. It's good for you.
 - b. No, I don't. It's cold.

- 3. What do you have for dinner?
 - a. Yes, please.
 - b. An omelette.
- 4. Do you want sweets?
 - a. They're hot.
 - b. No, thanks. They're bad for you.

Read and complete with and or or.



 For breakfast I have milk and pancakes with jam _____ with chocolate.





For lunch I have chicken with rice _____ chicken with vegetables. I have a salad ____ orange juice, too.



2 What do you have for breakfast / lunch / dinner? Draw. Then write. Look at activity 1 in the Student's Book on page 15.

 Breakfast		L	.unch		 Dinner		
	_	<u> </u>		1		I	
 			••••				

For breakfast I have ______and / or _____.

For lunch I _____ and / or .

For dinner _____ and / or ______

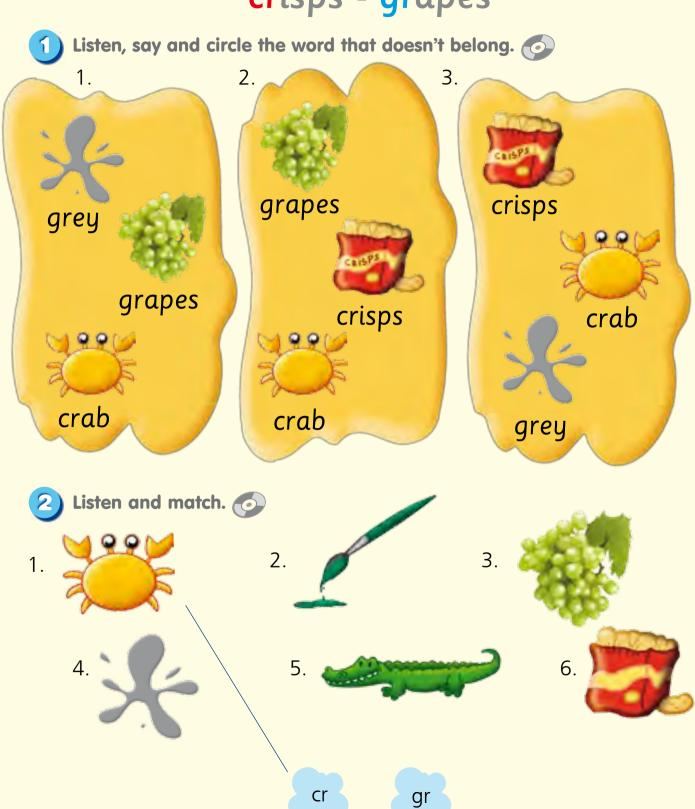
Now I can



Do you like orange juice? No, I don't. I like milk. I don't want a lemonade. It's bad for you.

Phonics

crisps - grapes



Listen, say and write the missing letters.





ey



ocodile



een



___ ab



apes





_ isps

Look and match.

cri

gr

gre

cr

cro

gra

1.

2.

3.

5.

6.

ey

codile

sps

ab

en

pes



b.





d.





f.



A chant

Write the days in the correct order.

Thursday





- 1. Sunday



Monday

Tuesday

Sunday

- 2) Listen and match.
 - 1. Thursday
- Saturday 2.
- Friday
- Tuesday









- 3) Read and write.
- 1. What day is it today? _____
- 2. What's your favourite day? _____

1.

4.

Read and draw.



It's eight o'clock.



It's eleven o'clock.

2.

5.



3. It's five o'clock.



It's twelve o'clock.



It's seven o'clock.



It's three o'clock.





lt's .



lt's .



lt's .

3) Read and write.

Good morning. Good afternoon. Good evening. Good night.

1. It's 9 o'clock.



(9am)_____

2. It's 3 o'clock.



(3pm)_____

3. It's 11 o'clock.



(11pm)_____

4. It's 8 o'clock.



(8pm)_____



1 Look and write.	_	, •	homework go to school	go home
1	<u> </u>		get up	
2.				
4.	<u>.</u>			
5.				
Read and comple	ete. at or	1		
1. I go to school		7 oʻc	lock.	
2. I get up				urday.
3. I do my homewor				
4. I go to bed				
5. I go home			vveanes(uuy.
3) Write about your	everyday act	ivities.		
1. What time do you	ı get up?			
2. What time do you	ı go to scho	ol?		
3. What time do you				
4. What time do you	ı do your ho	mework?		

5. What time do you go to bed? _____

Name		
Class		

1 Look and write.	winter spr	ing summer	autumn	
1		2		192
3	THE RESERVE TO THE PARTY OF THE	4		* 1 *
2 Put the months in	order. Write	I-12.		
March July	April	December	October	January 1
August June	February	May	lovember	September
3 Write the months	in the correct	column.		
winter	spring	summ	er	autumn
Write the ordinal	S.			
1. September is the _		m	onth of the	e year.
2. January is the		mon	th of the y	ear.
3. December is the _				•
4. March is the			_	ar.
5. July is the		month c	of the year.	


Copyright © mm publications




Phonics

star - tree

1 Listen, say and circle the word that doesn't belong.







2) Look and write. Then match the words with the same sound st or tr.



2.



3.

1.



4.



4) Find and circle. Then write the words in the correct category.



S	T	0	С	K	Ε	W	T	W
T	R	В	S	Ε	I	K	R	G
0	А	K	F	J	F	R	E	Н
Р	ı	D	K	K	В	С	Ε	Z
Q	N	0	L	А	Н	Р	0	Q
L	M	S	T	А	R	l	J	R






st


tr



1 Read the story again in the Student's Book on pages 26-27 and complete.

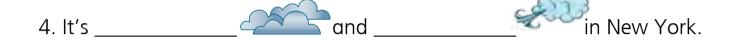


Ameer is from Riyadh, ______.



Jim is from New York, _______.





- 5. What's the time in Riyadh? It's ______.
- 6. What's the time in New York? It's ______.
- 7. It's time for Ameer to ______ his _____.
- 8. It's time for Jim to ______ .



2 Do you like the story? Choose and colour.





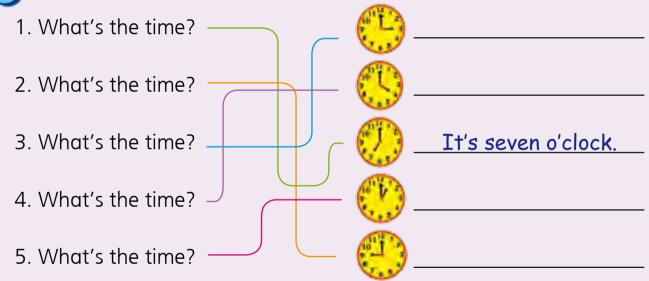


1) Find and circle the days. Then write them in order.

Υ	Τ	А	М	0	D	Υ	F	Н
R	U	W	0	Ν	Q	S	R	U
W	Ε	D	N	Ε	S	D	Α	Υ
Е	S	0	D	R	Α	Z	Υ	C
F	D	В	Α	М	Τ	Н	U	R
J	А	S	Υ	F	U	Ε	D	А
D	Υ	L	Κ		R	S	Α	L
Т	Н	U	R	S	D	Α	Υ	C
R	(S	U	N	D	Α	Y	Ν	F
F	R		D	А	Υ	D	Т	V

- 1. Sunday
- 3
- 4. _____
- 5. _____
- 6. _____
- 7. _____

2) Follow the lines and write.



- 3 Read and complete. seventh spring autumn twelfth first summer
 - 1. June is in ______.
 - 2. January is the _____ month of the year.
 - 3. July is the _____ month of the year.
 - 4. December is the _____ month of the year.
 - 5. November is in ______.
 - 6. May is in _____.

Project 2





1 Read and add capitals.





- 2. friday is my favourite day.
- 3. may is the fifth month of the year.
- 4. i do my homework at 4 o'clock in the afternoon.
- 2 Draw or stick pictures of your favourite month. Then write. Look at activity 2 in the Student's Book on page 29.

my favourite month. It's the

_____ of the year.

It has got _____

_____ days.

lt's _____

in _____

lt's _______.

1 Say what day it is.















Sunday

Monday

Tuesday

Wednesday

Thursday

Friday

Saturday

2 Say.



morning







3 Say the months of the year.

January

February

March

April



May



July

August

September

October



November

December

4) Say the everyday activities.



2.

go to school go home



____ do my homework

4. do my

5

5. go to bed

5 Say the seasons.









5 Say the 1st ordinals. first

1st first

2nd second

3rd third

4th fourth

5th fifth

6th sixth

7th seventh

8th eighth

9th ninth

10th tenth

11th eleventh

12th twelfth

7 Say.

1.

What day is it? It's Friday.

September

September is the ninth month of the year. It's in autumn.

2.



What's the time? It's six o'clock.

4.




What time do you get up?
I get up at 9 o'clock.



Phonics spoon - snake

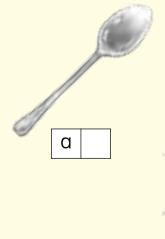
1 Listen, say and circle the word that doesn't belong.







2 Listen and number 1-4.







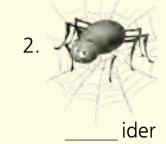
b



Class

3 Listen, say and complete the missing letters.





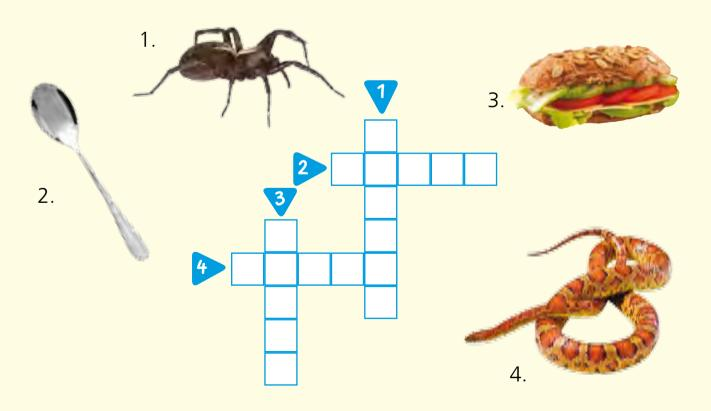






____ ack

4) Look and write.



A chant



Listen and tick (🗸).



1.



2.



3.





Read and complete.

police officer doctor police officers teacher waiter

1. I <u>work</u> (work) in a police station. I'm a <u>police officer</u>. 2. You _____ (work) in a restaurant. You're a ______. 3. He (work) in a hospital. He's a ______. 4. She _____ (work) in a school.

5. They _____ (work) in a police station. They're

She's a ______.



chef farmer

feed wash









3.

Read and circle.



Do / Does he wash the car in the morning?

3.

Do / Does they feed the animals in the afternoon?

Do / Does you cook in the afternoon?



Do / Does it eat in the morning?



Yes, he does. No, she doesn't. Yes, they do.

No, he doesn't.

Yes, she does. No, they don't.



1. Does she work in a school?



2. Does he cook every day?



3. Do they wash cars?




4. Do they work in a restaurant?



5. Does he work in a hospital?




6. Does she feed the animals every day?



- 2 Answer the questions.
- Does a doctor work in a restaurant? (No → he / work / hospital)
 No, he doesn't work in a restaurant. He works in a hospital.
- 2. Does a taxi driver drive a bus? (No \rightarrow he / drive / taxi)
- 3. Do mechanics cook? (No \rightarrow they / fix cars)
- 3 Put in the correct order.

 - 2. Sdrive Sdoesn't Staxi Sa He
 - 3. Scars We Sfix Sdon't S
 - 4. Swork Shest She



2 Look at activity 1 and write.

1. What time does the pilot get up?

2. What time does the zookeeper go to work?

3. What time does Mrs Fatima cook?

4. What time do the farmers go home?

5. What time does Ali go to bed on

Thursday?

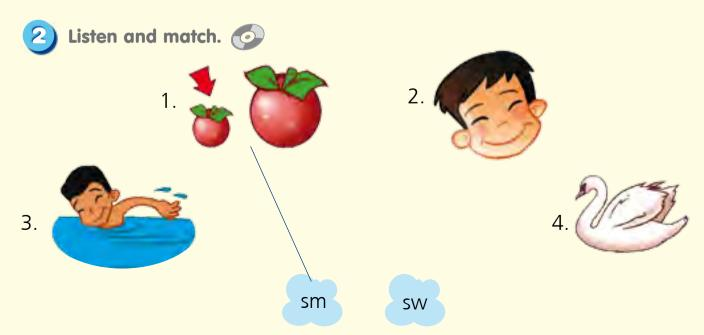
Phonics

small - swim

Listen, say and circle the word that doesn't belong.



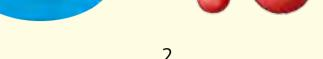




3) Find and circle. Then write.

S	Р	E	F	T	S	W
K	А	Н	D	G	L	S
Ε	M	С	S	W	ı	M
L	В	D	F	K	Ν	١
M	Ε	S	M	Α	L	L
Q	I	R	J	Z	Y	Ε
S	W	А	N	S	U	٧
	K E L M	K A E M L B M E Q I	K A H E M C L B D M E S Q I R	K A H D E M C S L B D F M E S M Q I R J	K A H D G E M C S W L B D F K M E S M A Q I R J Z	K A H D G L E M C S W I L B D F K N M E S M A L Q I R J Z Y



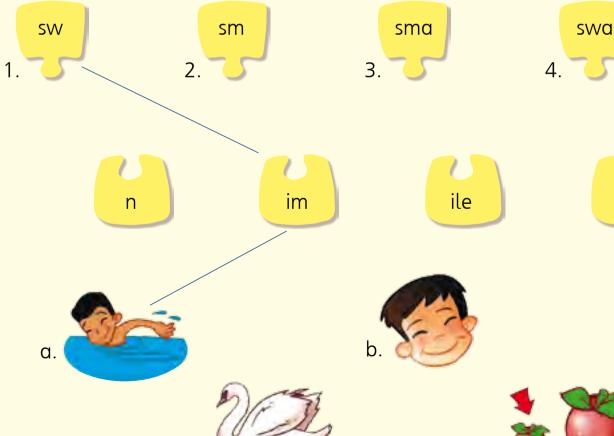






3._____

4) Look and match.



C.

ll

1 Read the story again in the Student's Book on pages 40-41 and match.

1. Does Tom feed the animals?

a. Yes, he does.

2. Does Tom clean their cages?

b. No, they don't.

3. Do monkeys eat meat?

c. No, he doesn't.

4. Do monkeys eat fruit?

d. Yes, it can.

5. Can the monkey climb the tree?

- e. Yes, they have.
- 6. Have the children got bananas for the monkey?
- f. Yes, they do.

2 Do you like the story? Choose and colour.







1	Write	the	third	person	singular
---	-------	-----	-------	--------	----------

1. I work \rightarrow He works .	6. l go	→ She	
------------------------------------	---------	-------	--

2. I feed
$$\rightarrow$$
 She . 7. I fix \rightarrow He .

3. I wash
$$\rightarrow$$
 He _____. 8. I drive \rightarrow He _____.

2 Read and circle. Then write the names.

My name's Hassan. I (1) have got / has got two brothers. Ali is a mechanic. He (2) fix / fixes cars. Karim (3) don't / doesn't fix cars, but he (4) drive / drives a taxi. I (5) don't / doesn't fix cars and I (6) don't / doesn't drive a taxi, but I (7) cook / cooks very well. I'm a chef.







	b	
·	D	

3) Write **Do** or **Does**. Then, answer about yourself.

1	your mother	cook in the	e morning?	







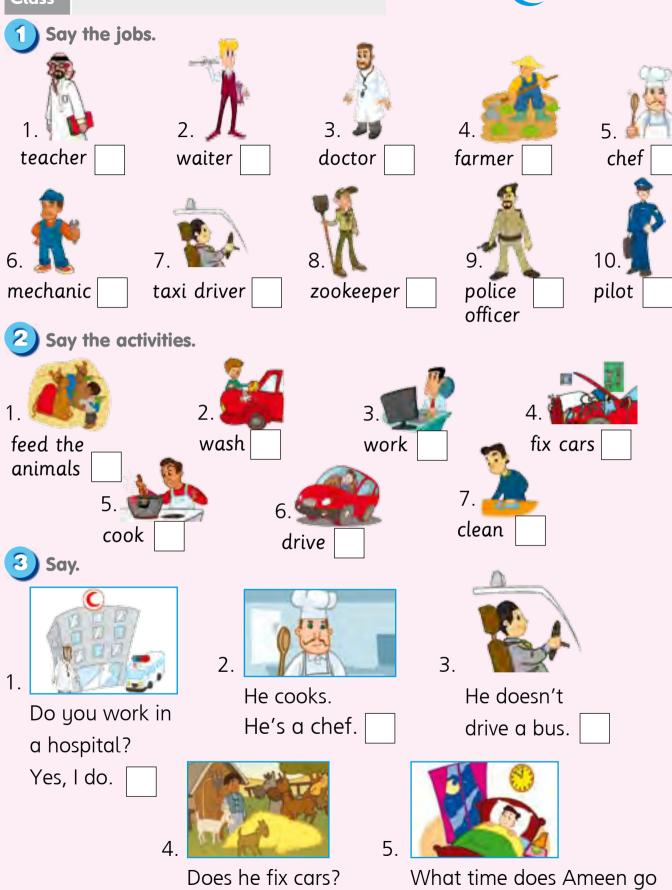




2. 5 lunch > She > 5at > 5has > 52:00 >

Draw or stick a picture of someone you know at work and describe him / her. Look at activity 1 in the Student's Book on page 43.

		He/She is He/She v He/She g	s a vorks jets up at	:	·



No, he doesn't.

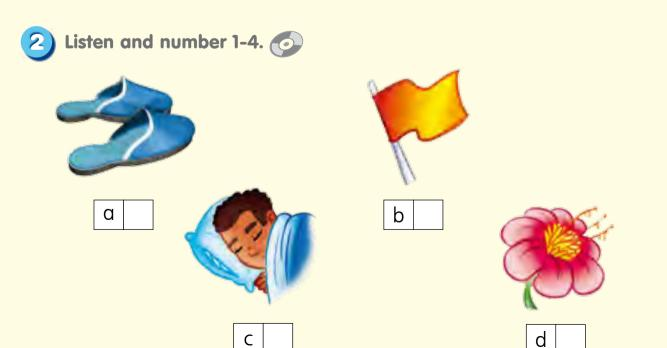
to bed? At ten o'clock.



Phonics flag - sleep

1 Listen, say and circle the word that doesn't belong.





Listen, say and complete the missing letters.





eep



ippers



_ y



ower



ag

4) Look and write. Then match the words with the same sound sl and fl.







3.






Name Class

A chant

1 Listen and number (1-4).



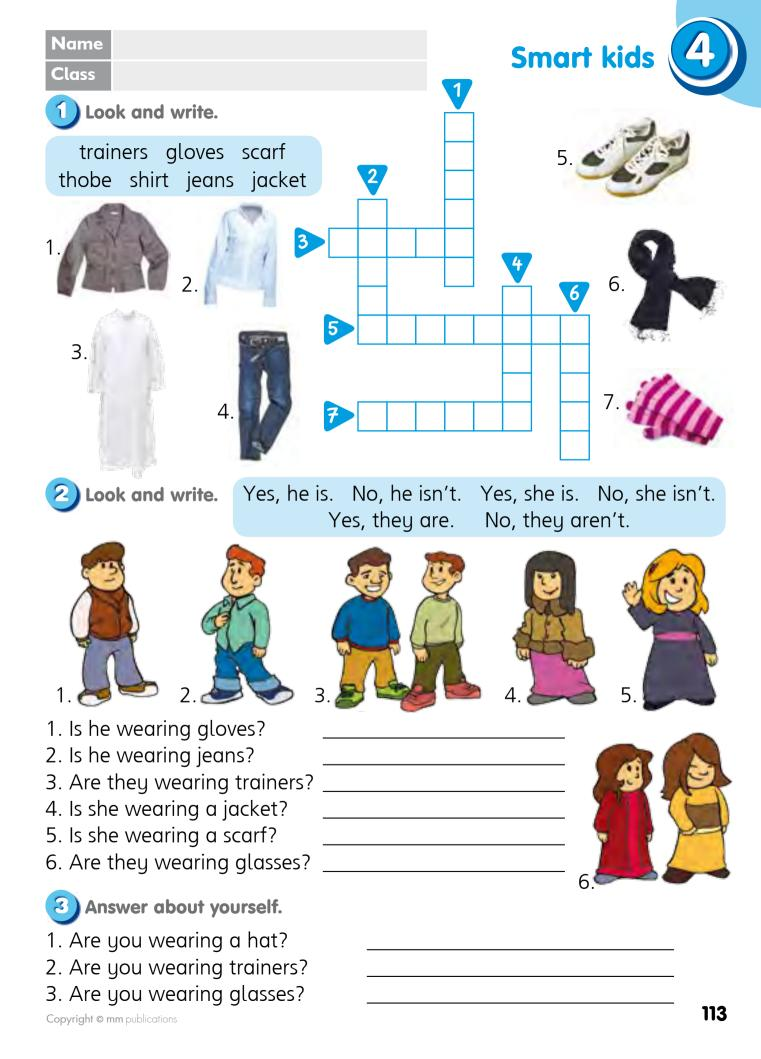
2	Look	at	act	ivity	1	and	write.
		He	e's	The	ч	're	

playing tennis playing basketball playing football playing volleyball

- He's playing football.
- 3.
- 2
- 4.

3 Put in the correct order.

- 1. are playing You football
- 2. playing I tennis am
- 3. volleyball playing We are
- 4. She playing a is board game



1 Look and write what the children are doing.



He is **playing** football.



He is



He is



They are _____



They are _____



They are _____

Look and write. is isn't are aren't



1. Jalal (1) _____ playing table tennis. He (2) _____ playing tennis. He (3) _____ wearing blue trousers. He (4) _____ wearing blue trainers.

2. The boys (5) _____ playing volleyball. They (6) _____ playing tennis. They (7) _____ wearing hats. They (8) _____ wearing white trainers.




3) Put in the correct order.


am playing I football

are We playing hide and seek not

She board game is playing not a

3.





1. Whose coat is this?2. Whose jeans are these?

It's Salim's

3. Whose jacket is this?

They're

4. Whose pyjamas are these?

5. Whose abaya is this?



Phonics black - igloo

1 Listen, say and circle the word that doesn't belong.





3 Find and circle. Then write.

В	В	Q	١	١	G	L	0	0	W
L	K	D	Ν	Ο	А	Ε	D	W	Χ
А	F	K	Р	С	А	F	Ε	R	Z
Ν	А	Н	Q	R	Z	G	U	Т	Υ
K	J	L	Μ	S	S	F	٧	U	Α
Ε	ı	В	С	В	Ε	G	T	Ε	F
Т	L	S	С	Q	S	Н	С	S	D
В	L	А	С	K	J	Ν	В	Ε	G
Ε	U	٧	G	L	0	٧	Ε	S	Q
S	W	Χ	Χ	0	K	L	M	Р	R




1. _____ 2. ____



3. _____ 4. ____

4) Look and match.



Read the story again in the Student's Book on pages 54-55 and answer.



1. Where are the children in picture 1?



2. Are the children playing basketball in picture 2?



3. Does Omar like basketball?



4. Is Ali playing basketball in picture 2?



5. Are the children playing basketball in picture 3?

6. Does Omar like football?


2) Do you like the story? Choose and colour.























2) Who's Saad? Listen and circle.



3 Look at activity 2 and circle.

- Saad(is)/ isn't wearing a yellow jumper.
- 2. He is / isn't wearing jeans.
- 3. He **is / isn't** wearing green trousers.
- 4. He is / isn't wearing glasses.
- 5. He **is / isn't** wearing a brown hat.
- 6. He **is / isn't** wearing green trainers.

4) Put in the correct order.

- 1. am 1 reading book a
- 2. wearing sandals Is he
- 3. not playing We tennis are
- 4. is She not hide and seek playing

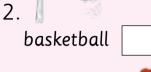
Project 4 Name Class		English Art
1 Put the words in the correct order.		1
skirt blue long		
1. She is wearing a		·
brown teddy bear big	g	
2. He has got a		
ball green small		
3. The children have got a		·
the Student's Book on page 57.	This is He/She is wearing	







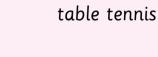


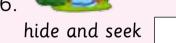


5.









2 Say the items we wear.







jeans



socks



abaya





























He isn't playing basketball. He's playing football.



Is she wearing a hat? Yes, she is.



Whose jacket is this? It's Kevin's.

read

2.



Move forward
1 space

What time
do you
go to school?



Do you like vegetables?



What day is it today?

Does he work in a hospital?

ls if good for you?





Say
the seasons.

Say all
12 months


Confidences

Project



Sun	Mon	Tue	Wed	Thu	Fri	Sat

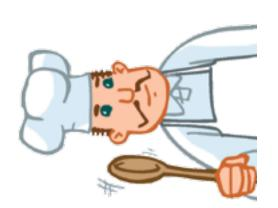





Orf-orfis 3

Smart kids


















Conference of the conference o



Our world



Jameel



Fatima



Ali



Sarah



Omar



Lamya




Sami



Hasna













-	





-	

Smart Class 4 Student's Book including Workbook

H. Q. Mitchell - Marileni Malkogianni

Published by: Tatweer Company for Educational Services

Published under special agreement between MM Publications and Tatweer Company for Educational Services (contract no. 2013/0040) for use in the KSA

Copyright © 2016 MM Publications

All rights reserved. No part of this publication may be reproduced, stored in a retrieval system or transmitted in any form or by any means, electronic, mechanical, photocopying, recording or otherwise, without permission in writing from the publishers.

MM Publications Edition 2016-2017 ISBN: 978-618-05-0585-6

SINGIST CLASS

is an innovative English course that follows the modular approach.

CEF leading to A1

Course Features:

- Well-balanced modules
- Units with stories, factual texts
- A variety of activities (listening, speaking, games, short writing activities and hands-on activities)
- Revision units
- Chants

- Smart time with cultural information
- Phonics
- Board games
- Projects
- Self-evaluation section
- Picture Dictionary
- Grammar section



Student's Book including Workbook



Teacher's Manual

Digital Material:

- Student's CD
- Class CD
- Tests
- Flashcards
- Model lesson
- Interactive Whiteboard Material

Name of student

Name of school







Place ISBN here.

Special Edition for the Ministry of Education of the Kingdom of Saudi Arabia