



We Can! Student's Book 6

Published by McGraw-Hill Education, 2 Penn Plaza, New York, NY 10121. Copyright © 2016 by McGraw-Hill Education. All rights reserved. No part of this publication may be reproduced or distributed in any form or by any means, or stored in a database or retrieval system, without the prior written consent of McGraw-Hill Education, including, but not limited to, in any network or other electronic storage or transmission, or broadcast for distance learning.

ISBN: 978-0-0771-7893-2

Series consultant: Mayumi Tabuchi

Project manager: Judy MacDonald **Development editor:** Steve Longworth

Editor: Anne Tseng

Production manager: Alfonso Reyes

Designer: Peter Shaw

Exclusive rights by McGraw-Hill Education for manufacture and export. This book cannot be re-exported from the country to which it is sold by McGraw-Hill Education. This Regional Edition is not available outside Europe, the Middle East and Africa.

Photo Credits

SB: p4 Inti St. Clair, Inc/Getty, arabianEye/Getty, Insy Shah/Getty, Art Directors & TRIP/Alamy, gulfimages/Alamy, Anna Omelchenko/Alamy, RayArt Graphics/Alamy; **p6** Luca Cappelli/Getty, Eric Futran – Chefshots/Getty; **p8** eva millan photography/ Getty, Ursula Alter/Getty, Natalia Ganelin/Getty, Peter Dazeley/Getty, Andrey Popov/Getty, Zubin Shroff/Getty, Travel Ink/Getty; p12 Epoxydude/Gettv, Mike Hewitt-Gettv Images/Gettv, RonTech2000/Gettv, mladn61/Gettv, T.M.O.Buildings/Alamv, sciencephotos/Alamy, AAron Ontiveroz-The Denver Post via Getty Images/Getty, VALERY HACHE-AFP-Getty Images/Getty, arabianEye/Getty, David R. Frazier Photolibrary/Alamy; p14 Ludger Paffrath/Getty, Visage/Getty, Jon Schulte/Getty, Lenscap/ Alamy: p15 Image Source/Getty, Image Source/Getty, ilbusca/Getty, milanfoto/Getty, Peter Dazeley/Getty, Publishing/Alamy, funkyfood London-Paul Williams/Alamy, John Engel/Alamy; p16 Celia Peterson/Getty, Steve Bloom Images/Alamy, Eureka/ Alamy, Hi Brow Arabia/Alamy, Barry Iverson/Alamy: p17 Tom Stoddart Archive/Getty; p23 Georgios Kollidas/Getty, Art Directors & TRIP/Alamy, Robin Laurance/Alamy; p24 IMAGEMORE Co/Getty, Stephen Stickler/Getty, Dorling Kindersley/Getty, John W Banagan/Getty; p25 Doug Schneider/Getty; p31 Fuse/Getty, Megapress/Alamy, Science Photo Library/Alamy, Gabriel Blaj/ Alamy; p32 Gerry Pearce/Alamy, Stocklmages/Alamy, itanistock/Alamy, David Fleetham/Alamy, Angel Rodriguez/Getty; p36 Lucie Lang/Alamy, Fotomaton/Alamy, jvphoto/Alamy, Mira/Alamy, Pete Jenkins/Alamy, incamerastock/Alamy, Petr Malyshev/ Alamy, Steve Vidler/Alamy, incamerastock/Alamy, Jeff Greenberg '0 people images'/Alamy, Zoonar GmbH/Alamy, Patrick Abell/ Alamy; p40 Kami Kami/Getty, Kami Kami/Getty, Jose Luis Gutierrez/Getty, Jorg Greuel/Getty, Fuse/Getty, Gregor Schuster/Getty, Creative Crop/Getty, John Giustina/Getty; Blend Images/Alamy, Stephane BENITO/Alamy; **p41** Georgios Kollidas/Alamy, Marcio Silva/Alamy; p44 Buena Vista Images/Getty, Tim E White/Getty, Tim E White/Getty, Tim E White/Getty, Trevor Wood/Getty, Saudi Desert Photos by TARIQ-M/Getty, David Deveson/Getty, Anders Blomqvist/Getty, Tony Wheeler/Getty, Tony Wheeler/Getty, Jodi Cobb/Getty, p46 Universal Images Group Limited/Alamy, Radius Images/Alamy, Hi Brow Arabia/Alamy, LJSphotography/Alamy, NASA/Alamy; **p47** Creative Crop/Getty, Radius Images/Getty, Russell Illiq/Getty, Johann Helgason/Alamy, tuja66/Alamy; p48 maxstock/Alamy, studiomode/Alamy; WB: p85 Mira/Alamy; p111 Dmitriy Shironoso/Alamy; p118 Hemis/Alamy.



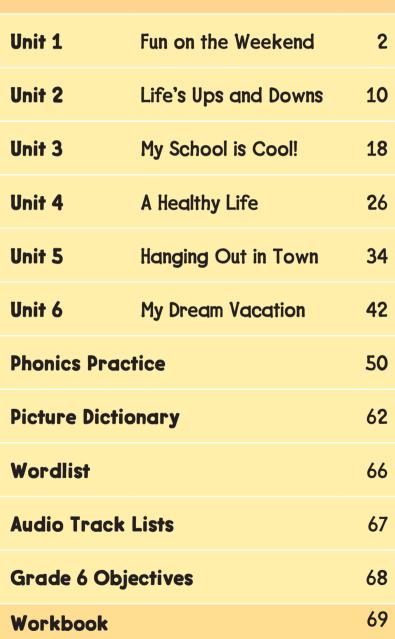
Contents





















Unit 1 Fun on the Weekend

Finding Out Time



Listen and practice. Then do it in pairs.



Regular Verbs

- 1. I cleaned my room.
- 2. You **practiced** on the trampoline.
- 3. He watched a DVD about sharks.
- 4. He kicked a ball for three hours.
- 5. They played computer games.
- 6. Fahad studied for six hours.
- 7. Ali cooked breakfast.
- 8. Nura stayed home.

That's boring.

That's great!

That's scary!

That's okay.

That's great!

That's fantastic!


That's great!

That's boring.

















-- Challenge Time!.....

2 Ask, Listen, and Comment



- 1. Practice the comments.
 - 1. That's fantastic!
 - 2. That's great!
 - 3. That's okay.
 - 4. That's boring.
 - 5. That's scary!
- 2. Sit in a circle.
 Ask, answer, and make comments.

What did you do over the weekend?



That's fantastic

I Can ...

- ask a partner about his or her weekend and get the answers.
- listen to someone's answer about what he or she did over the weekend and make a comment.





3

Grammar in Action



Listen and practice.



I practiced	We practiced	
You practiced	You practiced	
He / She practiced	They practiced	





Listen and chant Past Tense Regular Verb Chunks.



- 1. practiced, practiced → I practiced my English.
- 2. watched, watched → You watched a DVD.
- 3. cooked, cooked → She **cooked** breakfast.
- 4. kicked, kicked → He kicked a ball.
- 5. cleaned, cleaned \rightarrow They cleaned the house.
- 6. stayed, stayed → We stayed at home.
- 7. played, played → You played outside.
- 8. studied, studied → You studied a little.



Listen and practice. Then do it in pairs.



Regular Verbs			
for ed say /t/	for ed say /d/		
practice – practiced	clean – cleaned		
watch – watched	stay – stayed		
cook - cooked	play – played		
kick - kicked	study – studied		



Verb Game

CD1 07

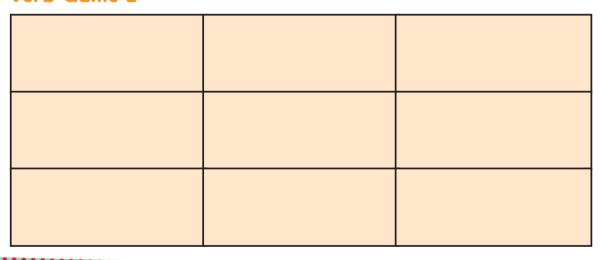
Can you write and play the Verb Game and beat a partner?

Verb Game 1 (practice)

cooked	practiced	played
watched	kicked	studied
\nearrow	cleaned	stayed



Verb Game 2





- say the past form of six regular verbs.
- say two things that I did over the weekend.





5

Reading and Writing





How much flour /
How many tomatoes ...?
We have some /
We don't have any ...

1 Listen and read. Circle the answers in the chart.



How much flour do we need?

2 cups of flour

How many tomatoes do we need?

4 tomatoes

WE NEED	HOW N	1UCH	HOV	V	WE HA	AVE/
			MAN	1Y	WE DON'	T HAVE
flour	1 cup	2 cups			YES	NO
oil	½ a cup	1 cup			YES	NO
cheese	1 cup	3 cups			YES	NO
tomatoes			4	6	YES	NO
peppers			2	3	YES	NO
mushrooms			10	8	YES	NO



Why don't we make a pizza?

We have some flour, but we don't have any oil.


- Listen and circle YES or NO in the chart. Practice in pairs.
- 3 Write two sentences with *some*, *any*, and *but*.

We have _____ but we don't have _____.

We _____ but ____.

4 Ordering in a Restaurant

Can you be a waiter or waitress and take an order from a partner?



- ask and answer questions with How many and How much and make sentences with some and any.
- · read an English menu and order at a restaurant.



Phonics



Listen, read, and practice.





sand




tent



Listen and check (\checkmark) nd or nt. Then complete the words.

	nd	nt
ha	/	
pai		



Listen and circle the words ending in nd and nt. Then chant.



Golden sand in the sun!

There is sand all ground. There's a tent on the land. There is sand in my hand. There's a tent on the sand. Golden sand in the sun!

Advice Time


Actions speak louder than words.



In the Shopping Mall

CD1 15

Can you be an information person and show a partner the right store?



- say, read, and write words ending in nd and nt. GOAL 07
- read English store signs in town.



Unit 2 Life's Ups and Downs

Finding Out Time



Listen and practice. Then test a partner.

What good / bad things happened to you last year?



Irregular Verbs

Good Things

- 1. I won a table tennis game by 21 to 3.
- 2. I got first place in a race.
- 3. I was team captain.
- 4. I made a rocket.
- 5. I saw a rainbow.

Bad Things

- 6. We **lost** a football game by 8 to 0.
- 7. I caught a cold.
- 8. My dad had an operation.
- 9. I broke my leg.
- 10. We were stuck in an elevator.





















-- Challenge Time!..

2 Ask, Listen, and Comment



What happened to you yesterday / last week / last month / last year?



- 2. Can you listen to the answer and then make a comment?
 - 1. Congratulations!
 - 2. So did I.
 - 3. How nice!
 - 4. Sorry about that.
 - 5. How scary!

I Can ...

- talk about a good or a bad thing that happened to me in the past.
- quickly make comments about what happened in the past.



11

Grammar in Action



Listen and practice.



I won	We won
You won	You won
He / She won	They won



Listen and chant Past Tense Irregular Verb Chunks



1. lost, lost \rightarrow I lost a tennis match.

2. won, won \rightarrow We won a football game.

3. got, got → I got 200 points in a computer game.

4. was, was → I was sick.

5. made, made \rightarrow I made a tree house.

6. saw, saw → I saw a rainbow.

7. caught, caught → I caught a big fish.

8. had, had \rightarrow We had a cake.

9. broke, broke → I broke my glasses.

10. were, were → We were happy.



Listen and practice. Then do it in pairs.



Irregular Verbs		
win - won	see – saw	
lose – lost	catch - caught	
get – got	have, has – <mark>had</mark>	
am, is – was	break – <mark>broke</mark>	
make - made	are - were	



Verb Game



Can you write and play the Verb Game and beat a partner?

Verb Game 1 (practice)

was	had	made
got	caught	saw
lost	broke	were



Verb Game 2



- · say the past form of six irregular verbs.
- say two sentences using past tense irregular verbs.





Reading and Writing



Listen and read. Then chant.



My Brother Richard

Went to the cupboard,
To find something to eat.
But when he got there,
The cupboard was bare,
And so he had nothing to eat.

He went to the grocer's,
To buy some fruit and milk.
But when he came back,
He was holding
an empty brown bag!

Poor Richard!



Practice in pairs. Then change the verb tense and chant.



went got was had went came was
goes gets is has goes comes is

What did they cook?

Listen to the chant and circle the words. Can you say what they cooked?

We had some *meat / chicken,* but we didn't have any *cheese / butter.*

We had some *tomatoes / salad*, but we didn't have any *macaroni / bread*.

We had some *carrots / onions*, but we didn't have any *potatoes / apples*.

We had some *rice / flour,* but we didn't have any *eggs / oil.*

We had some juice / milk, but we didn't have any mustard / ketchup.







Change the words and rewrite the chant with a partner. Exchange chants. What can you cook?

Comment on the chant. I think it's boring / interesting / funny / easy / difficult.

- read and write the My Brother Richard chant in the past or present tense and add my own pictures.
- use some and any in sentences and write a new chant.



Phonics



Listen, point, and practice.



f	ph	gh
frog	phone	laugh



Listen and circle f, ph, or gh. Then complete the words.



1. ____ riends



3. ele ____ ant

4. lau ____







f	ph	gh
f	ph	gh
f	ph	gh
f	ph	gh



Listen and read. Then chant.



Enough!

Don't laugh!

I know it's tough!

But it's lots of fun!





Complete the sentences with the words.

enough photo funny

- 1. No, thank you. I don't want any more. It's _____
- 2. It's a _____ story. It makes me laugh.
- 3. Can I see your _____? You look really cool!

Advice Time

Every day of your life is a page of your history.

A Fun Day



Read what Mohammed wrote about his day.

Yesterday, we went to an adventure park. Our father drove us there.

My sister and I saw some friends from school and played with them. Then we went on rides with our parents. It was great fun!

After the rides, Dad got *me* a burger. My sister didn't want

one, so he got her an ice cream. We were really good, so Dad promised to take us again next week. I can't wait!

He saw me / you / him / her

He drove us / them

Can you rewrite about Mohammed's day?

Yesterday, Mohammed went to an adventure park. Their father drove them there.

Mohammed and his sister saw ...

After the rides, his father got ...

Your writing is so neat



- say, read, and write words with f, ph, and gh.
- read and rewrite a short text using *me*, you, him, her, us, them.





Unit 3 My School is Cool!

Finding Out Time

1 Listen and practice.



What's the name of your school?


Littlerock Elementary School. / Bedrock Elementary School.



Yes, we do. Every day. / No, we don't. We bring our own.

How many students are there in your school?











It starts at 7:00 / 7:30 / 8:00 / 8:30.



Practice in pairs and change the information.

-Challenge Time!...

3

My School



Can you fill in the blanks and then talk about your school?



Hi! Let me introduce my school.	
The name of my school is	
There are about	students in my school.
We	school lunch at our school.
Our school	a school bus.
We	a school uniform.
Our school starts at	



Your school sounds cool!

Wow! That's a lot of students!

- ask a friend three questions about his or her school.
- · write about my school and talk about it.



Grammar in Action



Listen and chant Which + Present and Past Tense.



- Which subject do you like most this year?
 This year I like math.
- Which subject did you like most last year?
 Last year I liked PE.


Which grade are you in this year?This year I am in the 6th grade.

4. Which grade were you in last year?

Last year I was in the 5th grade.

Which city do you live in?We live in Najran.

6. Which city did you and your parents go to last year?
Last year we went to Riyadh.





- Ask a partner the questions and get the real answers.
- 3 Listen and practice. Then do it in pairs.



do - did	are - were	like – liked	go – went
----------	------------	--------------	-----------

Subject Race

Can you v

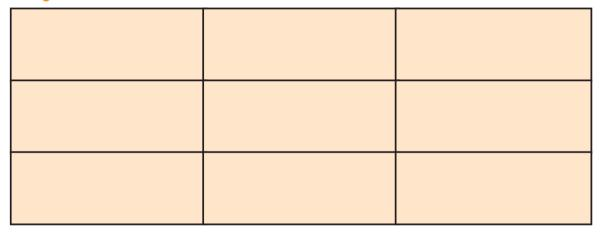
Can you write and play Subject Race and beat a partner?

Subject Race 1 (practice)

language	science	math
social studies	\searrow	English
PE	art	history



Subject Race 2





- talk about my favorite subject this year and last year.
- say which grade I'm in this year and which grade I was in last year.



Reading and Writing



Listen and read. Then chant.



Rana Had a Little Lamb

Rana had a little lamb.


Its fleece was white as snow.

Everywhere that Rana went, The lamb was sure to go.



It **made** the children laugh and play,
To see a lamb at school.







Practice in pairs. Then change the verb tense and chant.



had was went was followed was made has is goes is follows is makes

– Challenge Time! –

3

Listen, Match, and Present



Can you copy the rules, add pictures, and make a poster?



Our English Class Rules

Don't shout;

Listen

Stand up

Ask

Don't forget

Use

Don't make

Speak

for help when you have a problem.

English in class!

when you present.

speak clearly.

too much noise when you play games.

to the teacher.

to do your homework.

your CD when you study English.



Can I see your pictures? Very nice!



- read the Rana Had a Little Lamb chant, rewrite it in the present tense, and present it with pictures.
- read, write Our English Class Rules, make a poster with pictures, and present it.





Phonics

1 Listen, point, and practice.









2 Listen and complete the words. Use sc, sk, or sq.







__ uare



__ _ arf



__ ate



___ ueeze



__ _ ary



__ _ irt



__ uid



__ _ an



3 Write what they're doing.

- He's sq_____ oranges.
 He's making orange juice.
- 2. He's sk_______
 It's a dangerous sport.
- 3. He likes the sea.

 He's sc_____







Advice Time

What is learned in youth is carved in stone.





My School



Can you read and then write about your school?
Use photos or draw pictures.

I live in a small town. I have a lot of friends and we all go to the same school.

Our school is really cool!

There are about 20 classrooms, a library, a big yard, and an art workshop.

The principal's office and the teachers' lounge are on the ground floor.

There are "smart classrooms" in our school with computers, projectors, and interactive boards!

We really like using our "smart classroom."



Now write about your school.

I live in	(name of town)	
	(

- say, read, and write words beginning with sc, sk, and sq.
- read about someone's school and write about my own school.





Unit 4 A Healthy Life

Finding Out Time



Listen and practice. Then test a partner.



What should you do to live a healthy life?

Good Things I Should Do

- 1. I should get up early.
- 2. I should drink a lot of water.
- 3. I should eat three meals a day.
- 4. I should brush my teeth well.
- 5. I should do some exercise.
- 6. I should go to bed early.

Bad Things I Shouldn't Do

- 7. I shouldn't eat too much junk food.
- 8. I shouldn't drink too much soda.
- 9. I shouldn't watch too much TV.
- 10. I shouldn't stay up late.
- 11. I **shouldn't play** too many computer games.
- 12. I shouldn't skip breakfast.



- Challenge Time!..

2 Healthy Life Test



Can you say if you live a healthy life every day?

- 1. Practice the frequency markers.
- 2. Do the questionnaire. Add up the total score.
- 3. Talk to a partner about your score.

	I always do (10 points)	I usually do (8 points)	I sometimes do (5 points)	I usually don't (2 points)	I never do (O points)
1. I get up early.					
2. I eat breakfast.					
3. I go to bed early.					
4. I brush my teeth.					
5. I play with my friends.					
6. I play outside.					
7. I take a bath or shower.					
TOTALS					

50–70 points
I live a very healthy life.
30–50 points
I live a so-so healthy life.
Less than 30 points
I don't think I live a healthy life.



- say two things I should or shouldn't do to live a healthy life.
- say if I live a healthy life or not.



Grammar in Action



Listen and chant Past Tense Questions and Answers.



Did you get up early this morning?
 Yes, I got up early this morning.
 No, I didn't get up early this morning.



Did you drink milk this morning?
 Yes, I drank milk this morning.
 No, I didn't drink milk this morning.



Did you eat breakfast this morning?
 Yes, I ate breakfast this morning.
 No, I didn't eat breakfast this morning.



Did you brush your teeth this morning?
 Yes, I brushed my teeth this morning.
 No, I didn't brush my teeth this morning.





- 2 Ask a partner the questions and get the real answers.
- 1 Listen and practice. Then do it in pairs.



Regular Verbs	Irregular Verbs
play – played	get up – got up
talk - talked	eat - ate
brush - brushed	do - did
watch - watched	go to bed - went to bed
	drink – drank

Verb Game

CD2 10

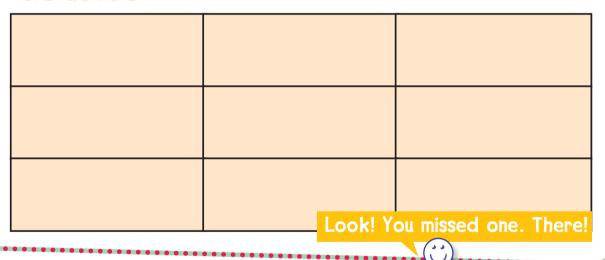
Can you write and play the Verb Game and beat a partner?

Verb Game 1 (practice)

drank	ate	brushed
did	stayed	played
followed	got	went



Verb Game 2





- answer two past tense questions about what I did this morning.
- ask a partner or teacher two questions about what they did this morning.



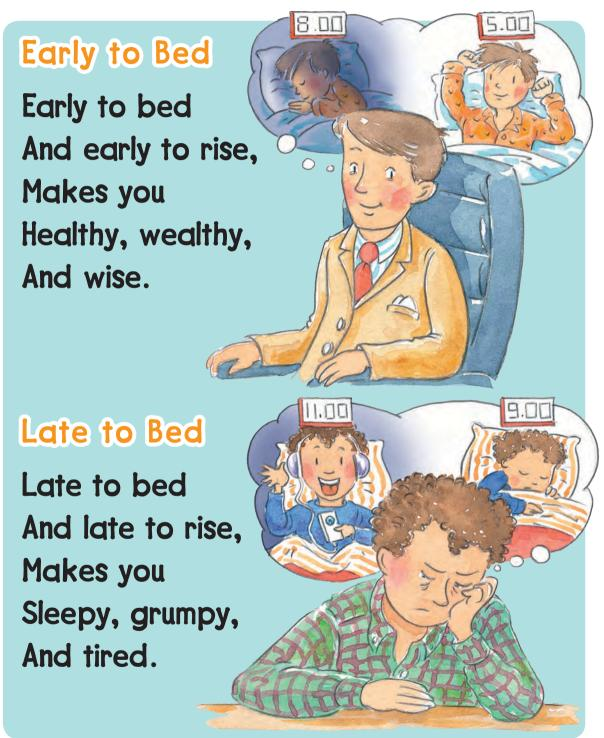
29

Reading and Writing



Listen and read. Then chant.





Practice in pairs. Person A says *Early to Bed* first, then Person B says *Late to Bed*. Then change.

What's the matter?

Can you listen, read, and match with the pictures?

Mime and practice in pairs.

I have a headache.

Did you play too many computer games?

Yes, I did. I know I shouldn't, but the new games were really exciting!

I have a toothache.

Do you brush your teeth every day?

Well, usually. But sometimes I forget.

I have a stomachache.

Did you have breakfast in the morning?

No, I didn't. I know I should, but I wasn't hungry.

I have an earache.

Do you clean your ears?

Well, I try. But sometimes I forget.







- read and practice the Early to Bed chant by myself.
- ask and answer questions about aches and give reasons.



Phonics



Listen, point, and practice.

ur





purple



bird

2 Listen and complete the words. Use *ur* or *ir*.



sh ___ t



g



t ___ tle



b ___ ger



3

Read and then listen.



Story of a Horse from a Farm

A horse from a farm asked a purple bird in the park, "Do you like corn?" "Yes, I do," answered the purple bird. And chirp, chirp, she flew away.



He who has health has hope, and he who has hope has everything.






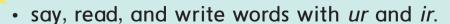
Clothing Store



Can you be a storekeeper and do the shopping dialogue with a partner?



I Can ...




do a shopping dialogue with a partner.



Unit 5 Hanging Out in Town

Finding Out Time

1 Listen and practice. Then act out in pairs.




-- Challenge Time!...

2 Showing the Way



Can you give a partner directions to a place?
Use the map on page 34. Start at the yellow circle.



I Can ...

- tell a partner how to get to two places on the map.
- give someone directions in my town when I'm asked.



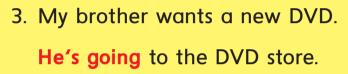
Grammar in Action

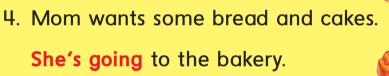


Listen and chant Going To.



- I want a stapler and staples.
 I'm going to the stationery store.
- You want some candy.
 You're going to the candy store.





- We want some books.We're going to the bookstore.
- 6. Grandma and Grandpa want some flowers and pots.

They're going to the flower store.





Listen and practice. Then do it in pairs.



I'm going	We're going
You're going	You're going
He's / She's going	They're going

Challenge Time!

Shopping Game

Can you play the Shopping Game and beat a partner?

Where are you going?

bakery	stationery store	coffee shop
DVD store	bookstore	flower store
butcher shop	convenience store	supermarket

What do you want?


a stapler	some candy	a new DVD
some bread and cakes	some books	some flowers and pots
some meat	a newspaper	some eggs

That's right! Well done.

It's fun. Let's do it again.

I Can ...

- say six names of stores.
- say what I want and where I'm going to buy it.





Reading and Writing



Listen and read. Then chant.

Grammar
Toolbox
there is there was



There Was a Little Green House

There was a little green house,
And in the little green house,
There was a little brown house,
And in the little brown house,
There was a little yellow house,
And in the little yellow house,
There was a little white house,
And in the little white house,
There was a little red heart.





Change "house" to something else and chant in pairs.





box



bottle



fish



book



doll



letter

Challenge Time!

There are ...
There were ...

3

Write, Draw, and Present



Can you write your own version of the *There Was* a Little Green House chant and add pictures? Use words for rooms and things in the rooms.

A Big White House
There was a big white house,
And in the big white house,
There were two floors.
And on the first floor,
There was a,
And next to the living room,
There was a
And on the second floor,
There were two bedrooms,
And in the bedrooms,

Talk about the rooms in your house and the things in them.

✓I Can ...

There were

- read and chant the There Was a Little Green House chant.
- write my own version of the There Was
 a Little Green House chant, add my own
 pictures, and present it.





Phonics



Listen, point, and practice.







ue barbecue



Listen and number. Then unscramble the letters and write.





stuesi



tuec



ubel



deTsuya

eguh

eulg



uqmsoe

Unscramble the words and write the sentences. Begin with a capital letter.

garden

have

barbecues

like

to

in

our

in

June

gave

of

we

glue

my

friend

me

a huge

bottle

Advice Time

Think of how you will get out before you enter.



Challenge Time!



Signs



Can you read the signs?

1.



KEEP OFF GRASS 3.



4.



5.



6.



7.



8.



9.



10.



I Can ...

- say, read, and write words with u_e (clever e) and ue.
- · read six signs in my town in English.



Unit 6 My Dream Vacation

Finding Out Time

1 Listen and practice. Then do it in pairs.





It takes about ... two / three / four / five / six / seven / eight / nine hours.



- Challenge Time!...

2 In-Flight Ordering



Can you be a flight attendant and take an order from a partner?

Good evening.
What would you like to drink?

Hi. I'd like some juice, please.

Here you go.

1. What would you like to drink? Orange juice, apple juice, water, or cola?

Thank you.

Apple or orange juice?

Apple juice, please.

You're welcome.

2. What would you like to eat?

Beef or fish? Noodles or rice?

3. What are you going to drink after dinner?

Tea, coffee, green tea, or juice?

I Can ...

- say where I'm going, how long it takes, and what I'm going to do on a trip.
- do a dialogue between a flight attendant and a customer with a partner.




Grammar in Action



Listen and chant Going To + Verb.



- 1. I'm going to visit the city of Abha in Asir.
- 2. You're going to watch camel races in Riyadh.
- 3. **He's going to visit** the Children's Art Show at the Kingdom Tower.
- 4. She's going to shop in Dubai.
- We're going to go rock climbing in the Wadi Rum Reserve, in Jordan.
- 6. They're going to eat traditional dishes in Lebanon.









Listen and practice. Then chant in pairs.



I'm going to visit	We're going to visit
You're going to visit	You're going to visit
He's / She's going to visit	They're going to visit

Challenge Time!

Travel and Do

Can you play Travel and Do and beat a partner?

Where are you going?

Najran	Lebanon	Jordan
Dubai	Jeddah	Dammam
Riyadh	Oman	Jizan



What are you going to do there?

ride	drive	shop
climb	eat	swim
visit	camp	watch

Only two more! You've got it!





- chant the Going To + Verb chant.
- · say where I want to go on my trip and what I want to do there.



Reading and Writing



Listen and read. Then chant.



A Small and Beautiful World An astronaut floated by In the quiet, dark sky. He saw a small and beautiful world alight With seas of blue and clouds of white. As he floated silently by He thought, I wonder why Some people laugh, And some people cry On that small and beautiful world, With seas of blue and clouds of white, Shining in sunlight.

2 Match with the pictures.

1. small

2. world

3. cry

4. laugh









Challenge Time!

3

Read, Match, and Present



Can you read, match, and complete the chant with these phrases? Listen and check.

very sleepy very hungry very thirsty so cute

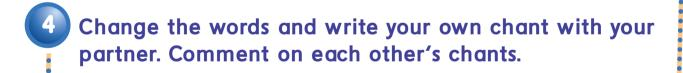
My Little Brother
Why did you eat all the soup?
Because I was
Why did you drink all the juice?
Because I was
Why did you take my panda?
Because it's!
And why did you sleep in my bed?
Because I was
You have a bed!



Why did you ...?

Because it's so cute.

Because I was very





Yours is nicer!

- read the A Small and Beautiful World chant by myself.
- write my own chant, add my own pictures, and present it with my opinion.



Phonics



Can you read these words?



1. Sounds and Letters	2. Days
beautiful, clouds, seas, enough, interesting, silently, white, shining, barbecue, laughing, photo, square, scarf, squid	Sunday, Monday, Tuesday, Wednesday, Thursday, Friday, Saturday
3. Months	4. Pronouns
January, February, March, April, May, June, July, August,	I, you, he, she, it, we, they mine, yours, his, hers, ours, theirs



Listen, read, and chant.



I went to the mall and bought a new shirt.

I put it on, but it was too big.

I took it back and got a smaller one.

I put it on, but it wasn't big enough.

What can I do?



Write more verses for the chant with different things.

Advice Time

Change is as good as rest.



Challenge Time!



Holiday Postcard



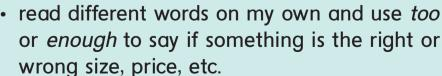
Can you pick one place you want to go and write a postcard from your trip?

Sunday, August 7th
From Honolulu

Dear Saeed,
How are you? I'm in Hawaii.
It took six hours to fly here.
I'm having a great time to

I'm having a great time in Honolulu.
I'm learning to surf. It's great!
See you soon,
Billy

I Can ...





· read and write a short postcard from my trip.

Long Vowels and Clever e

- CD4 O2 1 Listen and say.
- 2 Point and say the key words. Then listen and check.





































Phonics Practice

Pho	nics Tool	box 🥝
tap	+ e	= tape
pet	+ e	= Pete
pin	+ e	= pine
hop	+ e	= hope
cub	+ e	= cube





































- 3 Practice in pairs. Say and spell the words.
- Word Race. Write as many words as you can with Long Vowels and Clever e.

Polite Vowels



Listen and say.



2 Point and say the key words. Then listen and check.

ai







































Phonics Practice

-ey















00











-0e







-OW

-ue





ui











3 Word Race. Write as many words as you can with Polite Vowels.

Vowel Digraphs and Murmuring Sounds



co4 of 1 Listen and say.



2 Point and say the key words. Then listen and check.

OU






OW





-00 (short)











au











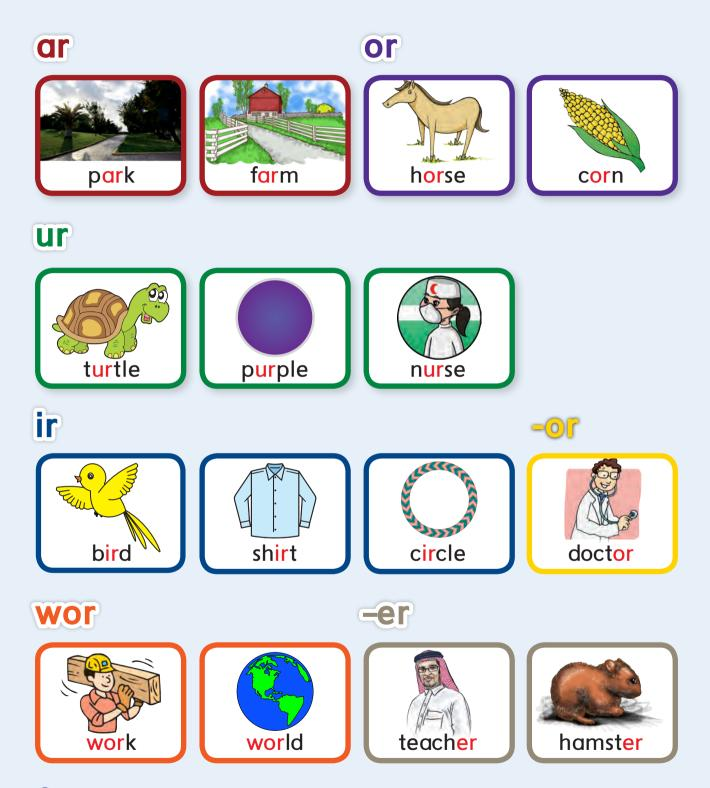
Oi











3 Spelling Bee. Write and say as many words as you can with Vowel Digraphs and Murmuring Sounds. Play in class.

Consonant Digraphs

- Listen and say.
- 2 Point and say the key words. Then listen and check.

sh









ch









ph









wh









Phonics Practice

Phonics Toolbox s + h = sh t + h = th c + h = ch t + h = th p + h = ph n + g = -ng w + h = wh c + k = -ck

th









th









-ng









-ck









Consonant Blends



cb4 10 Listen and say.



2 Point and say the key words. Then listen and check.





















cl









Cr









Phonics Practice

= br b + r

+ r

$$f + I = fI$$

 $f + r = fr$

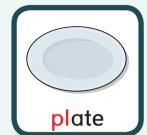
$$g + r = gr$$

$$s + n = sn$$

pl









pr









More Blends

f















spr



st



More Rules



cD4 12 1 Listen and say.



2 Point and say the key words. Then listen and check.

kn









igh







Wr





- (ending)









Phonics Practice

-tion (ending)







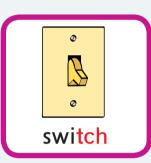


-tch (ending)









-Challenge!



3 Listen and complete.

knock cold on

- B. Who's there?
- A. Lettuce.
- B. Lettuce who?
- A. Lettuce in. It's out here!





- B. Who's there?
- A. Isabel.
- B. Isabel who?
- A. Isabel necessary _____ a bicycle?

Picture Dictionary



bought (buy) p48



bottle p38



break p10



brush my teeth p26



candy p36



catch a cold p10



change p33



clean my room p2



climb p44



clothing store p33



cooked (cook) p2



do some exercise p26




doll p38



drink p26



eat three meals p26



eggs p37



elementary school p34



fantastic p3



get up p26



get first place p10



go to bed p26



great p3



have an operation p10



junk food p26



kick the ball p2



lamb p22



letter p38



lose a game p10



make a rocket p10



play computer games p2



post office p34



scarf p33



school bus p18



school uniform p18



see a rainbow p12



sign p41



(no) skateboards p41



skip breakfast p26



sleepy p30



stay home p2



stay up late p26



stuck in an elevator p10



studied (study) p2



supermarket p34



table tennis p10



team captain p10



trampoline p2



win (a prize) p10

Word List

after	17	elevator	10	• made	10	Sorry about that.	11
against	22	English	21	mangos	9	snowboards	9
apple juice	43	English camp	42	meals	26	social studies	21
* * *							
art	21	Excuse me.	34	meat	37	sometimes	27
astronaut	46	c	_	meat sauce	7	sounds cool	19
ate	28	fantastic	2		211	spaghetti	7
		far	34	near near	34	• stapler	36
bakery	36	first place	10	never	27	staples	36
beef	43	floated by	46	newspaper	37	stationery store	36
bare	14	flower store	36			stayed	2
behind	35	• fly	49	okay okay	2	🏮 stay up	26
Blue cheese	7	followed	22	on your left	35	store	34
bookstore	36	fruit salad	7	on your right	35	straight	35
bought	48			operation	10	stuck	10
boots	9	get	12	orange juice	43	studied	2
boring	2	get up	26	outside	4	subject	20
bottle	38	go to bed	26			suits	9
breakfast	3	goes	14	PE	20	sunlight	46
break	12	going	36	played	2	supermarket	34
broke	10	Good evening	43	points	12	switch off	41
	26		10	points post office	34	SWITCH OH	71
brush my teeth		got			2	table tennis	10
brushed	28	got up	28	practiced		table tennis	10
bus stop	34	grade	20	present	23	take a bath	27
butcher shop	37	grapefruit	9	principal's office	25	teachers' lounge	25
	4	great	2	projector	25	team captain	10
came	14	green tea	7			tennis match	12
camel races	44	grumpy	30	questionnaire	27	this year	20
candy	36	•				thought	46
candy store	36	• had	12	rainbow	10	• tired	30
cakes	36	had a cake	12	restaurant	7	too much	26
catch	12	had an operation	10	ride	45	too many	26
caught	12	healthy	26	rocket	10	traditional dishes	44
caught a cold	10	• heart	38	rules	22	train station	34
change	33	how	11			trampoline	2
Children's Art Shov	v 44	How many	18	sandals	9	tree house	12
city	20	hundred	18	saw	10	turn left	35
cléaned	2			scarf	33	turn right	35
climb	44	in front of	35	scary	2	Ŭ	
clothing store	33	introduce	19	school bus	18	usually	27
coffee shop	37	•		school lunch	18	•	
Congratulations!	11	junk food	26	school uniform	18	visit	44
convenience store	34	just around the		science	21	VISIC	
cooked	2	corner	34	seafood	7	was	10
corner	34	Corner	<i>3</i> 1	see	12	was sure to go	22
	46	keep off	41	share	46	watch TV	26
cry cupboard	14	keep walking	35	See you soon	49	watched	20
cupboulu	14	kicked	2	sick	12	watched	30
diving	42	Ricked	2	shining	46	went	28
diving		Laurah	22				
did	3	lamb	22	shoes	9	were	10
dish .	44	language	21	should	26	wise	30
do some exercise	26	last month	11	shower	27	won	10
Do not litter	41	last week	11	side dishes	. 7	wonder	46
drank	28	last year	11	sightseeing	42	• world	46
drink	26	laugh	22	signal	35		
DVD	36	leek soup	7	silently	46	g yesterday	-11
		letter	38	skateboards	41	You're welcome.	43
early	27	library	41	skiing	42		
eat	27	lose	12	skip breakfast	26		
eggs	37	lost	10	skis	9		
elementary school	18			sleepy	30		

CD 1 Audio Track List

Track	Unit	Student Book Section
2	1	Exercise 1. Listen and practice
3	1	Exercise 2. Ask, Listen, and Comment
4	1	Exercise 1. Listen and practice
5	1	Exercise 2. Listen and chant
6	1	Exercise 3. Listen and practice
7	1	Exercise 4. Verb Game 1
8	1	Exercise 4. Verb Game 2
9	1	Exercise 1. Listen and read
10	1	Exercise 2. Listen and circle
11	1	Exercise 4. Ordering in a Restaurant
12	1	Exercise 1. Listen, read, and practice
13	1	Exercise 2. Listen and check
14	1	Exercise 3. Listen and circle the words
15	1	Exercise 4. In the Shopping Mall
16	2	Exercise 1. Listen and practice
17	2	Exercise 2. Ask, Listen, and Comment
18	2	Exercise 1. Listen and practice
19	2	Exercise 2. Listen and chant
20	2	Exercise 3. Listen and practice
21	2	Exercise 4. Verb Game 1
22	2	Exercise 4. Verb Game 2
23	2	Exercise 1. Listen and read
24	2	Exercise 2. Practice in pairs
25	2	Exercise 3. What did they cook?
26	2	Exercise 1. Listen, point, and practice
27	2	Exercise 2. Listen and circle
28	2	Exercise 3. Listen and read
29	2	Exercise 5. A Fun Day
30	3	Exercise 1. Listen and practice
31	3	Exercise 2. Practice in pairs
32	3	Exercise 3. My School
33	3	Exercise 1. Listen and chant
34	3	Exercise 2. Ask a partner questions
35	3	Exercise 3. Listen and practice
36	3	Exercise 4. Subject Race 1
37	3	Exercise 4. Subject Race 2
38	3	Exercise 1. Listen and read
39	3	Exercise 2. Practice in pairs
40	3	Exercise 3. Listen, Match, and Present

CD 2 Audio Track List

		·			
Track	Unit	Student Book Section			
2	3	Exercise 1. Listen, point, and practice			
3	3	Exercise 2. Listen and complete the words			
4	3	Exercise 4. My School			
5	4	Exercise 1. Listen and practice			
6	4	Exercise 2. Healthy Life Test			
7	4	Exercise 1. Listen and chant			
8	4	Exercise 2. Ask a partner questions			
9	4	Exercise 3. Listen and practice			
10	4	Exercise 4. Verb Game 1			
11	4	Exercise 4. Verb Game 2			
12	4	Exercise 1. Listen and read			
13	4	Exercise 3. What's the matter?			

14	4	Exercise 1. Listen, point, and practice		
15	4	Exercise 2. Listen and complete the words		
16	4	Exercise 3. Read and then listen		
17	4	Exercise 4. Clothing Store		
18	5	Exercise 1. Listen and practice		
19	5	Exercise 2. Showing the Way		
20	5	Exercise 1. Listen and chant		
21	5	Exercise 2. Listen and practice		
22	5	Exercise 3. Shopping Game		
23	5	Exercise 3. What do you want?		
24	5	Exercise 1. Listen and read		
25	5	Exercise 2. Chant in pairs		
26	5	Exercise 3. Write, Draw, and Present		
27	5	Exercise 1. Listen, point, and practice		
28	5	Exercise 2. Listen and number		
29	5	Exercise 4. Signs		
30	6	Exercise 1. Listen and practice		
31	6	Exercise 2. In-Flight Ordering		
32	6	Exercise 1. Listen and chant		
33	6	Exercise 2. Listen and practice		
34	6	Exercise 3. Travel and Do		
35	3	Exercise 3. What are you going to do there?		
36	3	Exercise 1. Listen and read		
37	3	Exercise 3. Read, Match, and Present		
38	3	Exercise 1. Can you read these words?		
39	3	Exercise 2. Listen, read, and chant		
40	3	Exercise 3. Holiday Postcard		

CD 3 Audio Track List

Track	Unit	Workbook Section			
2	1	Exercise 1. Fill in the missing words			
3	1	Exercise 1. Listen and practice			
4	1	Exercise 1. Listen and practice			
5	1	Exercise 1. Listen and write			
6	1	Exercise 1. Listen and fill in the missing words			
7	1	Exercise 1. Listen and practice			
8	1	Exercise 1. Listen and match pictures and letters			
9	1	Exercise 1. Listen and practice			
10	2	Exercise 1. Listen and match			
11	2	Exercise 1. Listen and practice			
12	2	Exercise 1. Listen and fill in the chart			
13	2	Exercise 1. Listen and draw lines			
14	2	Exercise 1. Fill in the missing words			
15	2	Exercise 1. Listen and practice the opinions			
16	2	Exercise 1. Listen, match, and practice			
17	2	Exercise 1. Listen and complete the missing words			
18	3	Exercise 1. Listen and practice			
19	3	Exercise 2. Listen and write			
20	3	Exercise 1. Listen and fill in the missing words			
21	3	Exercise 1. Fill in the missing words			
22	3	Exercise 1. Fill in the missing words			

23	3	Exercise 1. Write			
24	3	Exercise 1. Listen and circle the words you hear			
25	3	Exercise 2. Answer the questions			
26	4	Exercise 1. Listen and match with the pictures			
27	4	Exercise 3. Listen and then write			
28	4	Exercise 1. Listen and check the correct box			
29	4	Exercise 2. Listen and fill in the chart			
30	4	Exercise 1. Listen and fill in the missing words			
31	4	Exercise 1. Listen and match			
32	4	Exercise 1. Listen and match			
33	4	Exercise 2. Listen and fill in the missing words			
34	5	Exercise 1. Listen and fill in the missing words			
35	5	Exercise 1. Listen and draw			
36	5	Exercise 1. Listen and match			
37	5	Exercise 1. Listen and fill in the missing words			
38	5	Exercise 1. Listen and practice			
39	5	Exercise 2. Listen and fill in the missing words			
40	5	Exercise 1. Listen and fill in the missing letters			
41	5	Exercise 1. Listen and match			
42	6	Exercise 1. Listen and practice			
43	6	Exercise 1. Listen and practice			
44	6	Exercise 1. Listen and match with the pictures			
45	6	Exercise 1. Listen and draw lines			
46	6	Exercise 1. Listen and fill in the missing words			
47	6	Exercise 1. Answer the questions			
48	6	Exercise 1. Listen, find, and circle			
49	6	Exercise 1. Listen and read			

CD 4 Audio Track List

Track	Unit	More! Section				
2	1	Exercise 1. Listen and say				
3	1	Exercise 2. Point and say the key words				
4	2	xercise 1. Listen and say				
5	2	xercise 2. Point and say the key words				
6	3	xercise 1. Listen and say				
7	3	Exercise 2. Point and say the key words				
8	4	Exercise 1. Listen and say				
9	4	Exercise 2. Point and say the key words				
10	5	Exercise 1. Listen and say				
11	5	Exercise 2. Point and say the key words				
12	6	Exercise 1. Listen and say				
13	6	Exercise 2. Point and say the key words				
14	6	Exercise 3. Listen and complete				

			الفترة Session				
الحد الأدنى	Ву	the end of grade six students will be able to:	لأولى 1 st	الثانية 2 nd	الثالثة 3 rd	الرابعة 4 th	الرمز Code
×		Recognise and produce the consonant sound for <i>ph</i> as in " pho to", gh as in "lau gh ".			1		1/7/6
	ŀ	Recognise and differentiate between the sounds of the s or es endings of third person singular Present Simple, as					
×		in "walks", as in "reads" and as in "teaches".		√			2/7/6
×		Recognise and produce long vowels: ea as in "teacher", ee as in "tree", i_e as in "rice", ie as in "pie", ay as in "play", ai as in "train".	√				3/7/6
	ľ	Recognise and produce some English digraphs: oa as in "goat" and ow as in "yellow", ou as in "mouth" and ow as	V				41516
×		in "brown", ow as in "window" and ow as in "town", ere as in "where", air as in "hair" and ear as in "wear".	ν .				4/7/6
×		Recognise and produce some English digraphs: <i>oi</i> as in "oil" and <i>oy</i> as in "toy".	√				5/7/6
×		Recognise and produce long vowels and the schwa sound as in "car", as in forty", as in "brother".		√			6/7/6
×	ľ	Recognise and produce long vowels: <i>u</i> as in "huge" and <i>ue</i> as in "barbecue", <i>ur</i> as in "purse" and <i>ir</i> as in "bird".				√	7/7/6
		Recognise and produce consonant endings: nk as in "bank", ng as in "spring", ck as in "clock", nd as in "sand", nt		√	V		8/7/6
		as in "tent".		,			0/7/0
		Recognise and produce the consonant blends: <i>sk</i> as in " skate ", <i>sq</i> as in " square " and <i>sc</i> as in " sc arf".			√		9/7/6
×		Recognise the silent <i>gh</i> as in "ni ght " and the silent <i>k</i> as in " k nee".		√			10/7/6
×		Ask questions using What, Who, Where, Why, Whose.	√	√	√	√	11/7/6
×	ing	Identify countable and uncountable nouns (some - any) and ask and answer about quantity using <i>How much</i>			√		12/7/6
	Speaking	and How many.			,		
×		Identify and talk about family and friends using the verb to be (Affirmative, Negative, Questions, Short	√				13/7/6
	; and	Answers), the verb to have and possessive adjectives, can/can't		,			
×	guin	Tell the time (o' clock, half past, a quarter to, a quarter past).		√,	,		14/7/6
×	Listening	Talk about everyday activities using the Present Simple (Affirmative – Questions – Short answers – Negative)		√	√		15/7/6
	Т	and adverbs of frequency (always, sometimes, never).		,			
×		Talk about occupations.		√,			16/7/6
×		Talk about activities happening at the moment of speaking using the Present Progressive (Affirmative –		√			17/7/6
		Negative – Questions – Short answers).	,	ļ.,			
×		Talk about sports and household chores.	√	√			18/7/6
×		Describe location (on, in, under, next to, between, opposite, in front of, behind).	ļ.,		√	√	19/7/6
×		Talk about possession using possessive pronouns (mine, yours, his, hers), Whose and the Possessive Case ('s).	√				20/7/6
×		Talk about different items in a house using <i>There is / There are</i> .	√		√		21/7/6
×		Identify and talk about food.			√		22/7/6
		Order at a restaurant using I'd like.	√		√	√	23/7/6
		Give directions.				√	24/7/6
×		Talk about rules using the imperative.			√	√	25/7/6
		Use subject and object personal pronouns (I, you, he, etc. / me, you, him, etc.).	√	√	√	√	26/7/6
×		Identify places in a town using the Past Simple of the verb to be.				√	27/7/6
×		Talk about the different times of the day (in the afternoon, in the evening).		√	√	√	28/7/6
		Use prepositions of time (in, on, before, at, after).		√	√	√	29/7/6
×		Talk about the past and describe past experiences using the Past Simple of the verb to be and There was / There			√	√	30/7/6
		were / There wasn't / There weren't.		L .			
		Talk about past activities and events (Past Simple of regular and irregular verbs).	ļ.,	√	√	√	31/7/6
		Make comparisons, e.g. people, animals, using the comparative and superlative form.	√				32/7/6
		Talk about future plans using <i>going to</i> .	,	,	,	√ /	33/7/6
		Use conjunctions (because, and, but).	√	√	√	√	34/7/6
		Use intensifiers (so, very).	√,	,	√	√ /	35/7/6
×		Follow a simple text while listening to the audio recording.	√	√,	√	√	36/7/6
		Understand the main idea and/or basic information in short monologues or dialogues.	√	√	√	√	37/7/6
×		Read and count cardinal numbers to1000.	ļ.,	√,	,		38/7/6
×	20	Read and comprehend simple sentences and simple texts.	√	√	√,	√,	39/7/6
×	Reading	Read simple illustrated stories.	ļ ,	√,	√,	√,	40/7/6
×	Rea	Recognise basic rules of punctuation.	√,	√,	√	√	41/7/6
		Understand the main idea and specific information in short simple texts.	√,	√	√,	√,	42/7/6
		Associate verbal with visual information.	√	√	√	√	43/7/6
×		Apply basic rules of punctuation (e.g. use capital letters, full stops, question marks, exclamation marks).	√	√	√	√	44/7/6
×		Write short simple words/phrases to complete a paragraph.	√	1	√	√	45/7/6
×	ing	Write simple sentences to convey personal information.	√	√	1	√	46/7/6
×	Writing	Write short answers to simple questions.	√	√	√	√	47/7/6
×		Use the definite and indefinite article (a/an/the).	√	√	1	√	48/7/6
		Link ideas with and, then.	√	√	V	√	49/7/6

CANDED CANDED TO THE REPORT OF THE PARTY OF



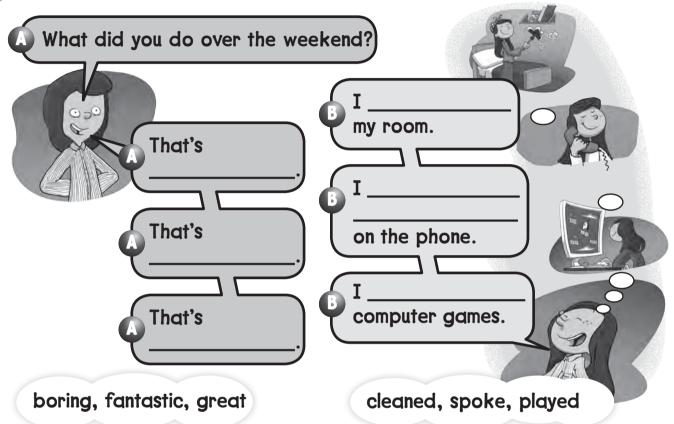


Contents

Workbook		
Unit 1	Fun on the Weekend	71
Unit 2	Life's Ups and Downs	79
Unit 3	My School is Cool!	87
Unit 4	A Healthy Life	95
Unit 5	Hanging out in Town	103
Unit 6	My Dream Vacation	111

Goal 01 • Fun on the Weekend: Finding Out Time I can ask a partner about his or her weekend and get the answers. Name ______ Class ______

Fill in the missing words. Then listen and check.



Read and practice.

- 1. clean cleaned
- 3. watch watched
- 5. play played
- 7. cook cooked

- 2. practice practiced
- 4. kick kicked
- 6. study studied
- 8. stay stayed

Write A, B, or C.



- A: A DVD about sharks is ... \square good for you.
- B: A big breakfast is ... \square scary.
- C: A trampoline is ... \Box fun.

Lis	sten and practice.
1.	That's fantastic! 2. That's great! 3. That's ok 4. That's boring. 5. That's scary!
2 Re	ead and write your comments.
1.	Asma watched a documentary about sharks.
2.	Fahad kicked a ball for three hours.
3.	Amal studied for two hours.
4.	Imad cooked breakfast.
_	Rana practiced English for three hours.

	Goal 03 • Fun on the Weekend: Grammar in Action I can say the past form of six regular verbs.
	Name Class
1	Listen and practice.
CD3 04	 Add t, t, t, t. practiced 2. watched 3. cooked 4. kicked Add d, d, d, d. cleaned 2. stayed 3. played 4. studied
2	Write the sentences in the past tense. 1. I practice English every day. Yesterday
	2. Sabah cooks a big breakfast every day. Yesterday





Write A, B, or C.

			b
ı,	J	•	1
í	١		ŀ
ì	Ť.		ľ
ì	1		

A:	Saeed		a	ball.	\square playe
A.	Sueeu	•••	u	buii.	□ praye

C: He ... math.
$$\square$$
 kicked

3. Fahad kicks a football every day.

4. We stay at home every day.

Yesterday _____

Yesterday _____

Goal 04 • Fun on the Weekend: Grammar in Action

I can say two things that I did over the weekend. Class Name

Listen and write the numbers in the squares.















8. Fatimah cooked dinner last night.





Read the sentences and circle A or B about yourself. A = So did I. B = I didn't.

1.	Ali watched a DVD over the weekend.	Α	В
2.	They cleaned the car over the weekend.	Α	В
3.	You played outside over the weekend.	Α	В
4.	Abdullah studied a little over the weekend.	Α	В
5.	Imad watched TV for three hours last night.	Α	В
6.	Fahad practiced skating last week.	Α	В
7.	Mohammed kicked his new football.	Α	В

Write A, B, or C.



A:	Pete cooked breakfast because he was	
B:	Sahar stayed home because she was	\square hungry.
C:	I cleaned my room because it was	\square messy.

N	1		
		Goal 05 • Fun on the Weekend: Readir	ng and Writing
		I can read, ask, and answer questions with <i>How make sentences</i> with <i>some</i> and <i>any</i> .	many and How much and
		Name	Class

1	Listen	and	fill	in	the	missing	words.
---	--------	-----	------	----	-----	---------	--------

	much many
1.	How flour do we need to make a cake? 3 cups.
2.	How eggs do we need? I think we need 4 eggs.
3.	How tomatoes are there in the fridge? 6 tomatoes.
4.	How milk do you drink in the morning? About 2 cups.
5.	How apples do we need for the apple pie? I don't know.
	some any
6.	We have sugar, but we don't have milk.
7.	We have apples, but we don't have bananas.
8.	There is orange juice in the kitchen.
9.	There isn't oil in the bottle.
10.	There are chocolates in the box.
W	rite A, B, or C.
6	A: How much \Bigcolumn{array}{ c c c c c c c c c c c c c c c c c c c
-	C: How much \square cheese do we need?

Goal 06 • Fun on the Weekend: Reading and Writing I can read an English menu and order at a restaurant. Name Class Listen and practice. Fill in the missing words. What you like? I'd like a _____ and ____ please. Sure. Just a . Use the example in Exercise 1 and write your own dialogues. 1. What _____ you like? ____ and _____. Sure. _____. 2. _____ you like? I'd like _____ and ____. . Just a . Write A, B, or C. A: A dish is sometimes ... nound. B: The moon is sometimes ... oval. C: A spoon is usually ... \square square.

nd nt Fill in the missing words and chant.	missing words and chant. and all around, in my and in the sun! on the,	• • • • • • • • • • • • • • • • • • •	nd letters. Then write
nd nt Fill in the missing words and chant.	missing words and chant. and all around, in my and in the sun! on the,	the words.	
Fill in the missing words and chant.	missing words and chant. and all around, in my and in the sun! on the,		
	and all around, in my and in the sun! on the,	nd nt	
	and all around, in my and in the sun! on the,		
There is sand all around.	in my nd in the sun! on the,	Fill in the missing words and	chant.
mere is same an areama,	nd in the sun! on the,	There is sand all around,	
There is in my	, on the,	There is in my	
Golden sand in the sun!		Golden sand in the sun!	
There's a on the,		There's a on the	,
There's a on the sand.	on the sand.	There's a on the sar	nd.
Goldon sand in the	nd in the	Golden sand in the!	
		Joiden Sund in the!	
Golden sand in the:	id iii tile:	Write A, B, or C.	

Goal 08 • Fun on the Weekend: Phonics I can read English store signs in town.

Class Name

Listen and practice.



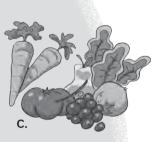
- 1. Billy Goats Suits and Coats
- 2. Blue Cow Shoes
- 3. Juicy Fruits
- 4. Snow Go!





Match with the pictures.

- 1. suits and coats
- 2. books and magazines ____
- 3. boots and shoes
- 4. fruits and vegetables ___
- 5. ice cream and drinks
- 6. sandwiches and burgers ___









Write A, B, or C.



- A: You can buy sandals at ...
- B: You can buy mangos at ...
- C: You can buy a snowboard at ... \square a shoe store.
- \square a sports store.
- \square a fruit store.

Goal 09 • Life's Ups and Downs: Finding Out Time I can talk about a good or a bad thing that happened to me in the past. Name Class Listen and match. 1. Congratulations! _ 2. So did I. 3. How strange! ___ 4. Sorry about that. _ 5. How scary! ___ Read and write your comments. 1. I won a table tennis game. 2. I saw a beautiful shooting star. 3. We lost a basketball game by 20 to 8. 4. We were stuck in a train. Write A, B, or C. ☐ caught A: I ... my leg. B: I ... a cold. got C: I ... first place in a race. ☐ broke

and practice.
hings
UFO / some balloons in the sky / a hang glider /
bird.
cooking for the first time / snowboarding / volleyb to an art gallery / a big festival / Australia.
ings
e my leg / my arm / my finger.
an operation / a bad cold / a fight.
football game / a race / a computer game.
one good thing and one bad thing that happer ast year.
hing
ing

C: It's 2013 this year. Last year was ... \square May 16th.

7//		
> <	Goal 11 • Life's Ups and Downs: Gram	nmar in Action
FAC	I can say the past form of six irregular verbs.	
	Name	Class

Listen and fill in the chart.

Present	Past	Present	Past
1.	won	2. get	
3. see		4.	was
5.	made	6. lose	
7. catch		8.	had
9.	broke	10. are	

Read and write your feelings about the good and bad things.

1.	I won a basketball game by 6 to 0.	
2.	I was team leader.	Hints: I was happy.
3.	We lost a tennis match by 3 to 0.	I was sad. I was scared.
4.	My uncle had an operation.	I was worried. I was excited.
5.	We were stuck in an elevator.	
		_

Write A, B, or C.

A:	I won	\square a game.	
B:	I lost	\square my leg.	
C:	I broke	\square my keys.	
	B:	A: I won B: I lost C: I broke	B: I lost

	Subjects	Past tense irregular verbs		Objects
1.	I	got		a trophy
2.	My brother	made		a UFO.
3.	My sister	won		a windo
4.	Mom	caught		a cold.
5.	Dad	broke		a race.
6.	Grandpa	saw		a rocket
	t week / las	ibout yourself us n / last year.	g	

Goal 13 • Life's Ups and Downs: Readin I can read and write the My Brother Richard chant tense and add my own pictures. Name	
Fill in the missing words with past tens Then listen and check.	se verbs.
My Brother Richard	
My Brother Richard	Hints:
to the cupboard,	was went
To find something to eat.	had
But when he there,	came got
The cupboard bare,	
And so he nothing to e	eat.
He to the grocer's,	00
To buy some fruit and milk.	
But when he back,	
He holding	
an empty brown bag.	
Poor Richard!	
Write A, B, or C.	
A: My Brother Richard wasn't	\square any food.
B: He didn't get	☐ the cupboard.
C: There was nothing in	\square happy.

	and practice the opinions.
	ink this chant is y / exciting / funny / great.
_	e the words and write your own chant. Dree. Add an opinion. What did you cook?
We	had some,
but v	we didn't have any
We	had,
but v	we didn't have
We	had,
but v	we didn't have
We	had,
but s	we didn't
but	
	had some,

C: You play ... but you eat fruit.

 \square fruit

Listen, match, and	d practice.	
f ph	gh	
Do and and next in t		bl:4h
Read and put in t partner.	he correct order. Then	n check with
		n check with
partner.	But it's lots	
partner. Don't laugh!	But it's lots I know it's	s of fun!
partner. Don't laugh! Enough! _1_	But it's lots I know it's	s of fun!
partner. Don't laugh! Enough! Write as many we	But it's lots I know it's ords as you can .	of fun! tough!

	tal le	tter	at th	e be	ginnin	g of	sente	ences	
our	we	our	us	my	them	us	me	her	he
drove _ from so Then w parents	siste	ark _ the er and and p nt on	re. I sa olaye ride	_ fat w so d wit	her me frie th				
۸ ۲ ۱ مه ۱۱	aa rid	las Do	nd ac	. +		hura	N 4.	, cicto	سانات
one, so so Dad	prom	go nised	ot to ta	ke	C	crea Igain	m. W next	e wer week	e real . I car
one, so	prom	go nised	ot to ta	ke	an ice c	crea Igain	m. W next	e wer week	e real . I car
one, so so Dad	prom	go	ot to to	ke	an ice c	crea Igain	m. W next	e wer week	e real . I car
one, so so Dad Write	prom 3 ser	go nised ntenc went)	es a	ke	an ice c	crea Igain	m. W next	e wer week	e real . I car
one, so so Dad Write (where	prom 3 ser you you d	go nised f ntenc went)	es a	ke _	an ice c	crea Igain	m. W next	e wer week	e real . I car
one, so so Dad Write (where (what y	prom 3 ser you you d	mised the one g	es a ere)	ke _	an ice c	crea Igain	m. W next	e wer week	e real . I car
one, so so Dad Write (where (what you (what so	prom 3 ser you you d some A, B,	mised the one g	es a ere) jot y	ke _	an ice c	crea Igain	m. W next	e wer week	e real . I car family

Goal 17 • My School is Cool! Finding Out Time I can ask a friend three questions about his or her school. Name

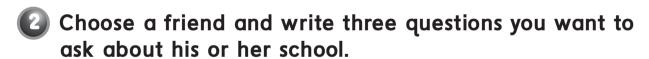


Listen and practice.

- 1. A: What's the name of your school?
 - B: Bedrock Elementary School.
- 2. A: How many students are there in your school?

Class

- B: About 500.
- 3. A: Do you have school lunch at your school?
 - B: Yes, we do. Every day.
- 4. A: Does your school have school buses?
 - B: No, it doesn't.
- 5. A: Do you have a school uniform?
 - B: Yes, we do.
- 6. A: What time does your school start?
 - B. It starts at 8 o'clock.



1			
_			
2			
3.			

Three Hints Quiz



Hint 1: It's a type of clothing.

Hint 2: You wear it to school.

Hint 3: Parts of it are: jackets, trousers, or skirts.

I can write about my school and talk about it. Class Name Listen and write about Jasmine's school. Hi! Let me introduce my school. The name of my school is _____ There are about ______ students in my school. We _____ school lunch at our school. Our school a school bus. Our school starts at Write about your school. 1. My English teacher is Mrs. / Miss / Mr. ______. 2. The best place in our school is ______. Hints: our classroom, the hall, the school yard, the library 3. My best friend at school is ______. 4. My favorite school subject is ______. **Three Hints Quiz** Hint 1: This is a person. Hint 2: He or she works in a school. Hint 3: He or she teaches students.

Goal 18 • My School is Cool! Finding Out Time



Goal 19 • My School is Cool! Grammar in Action

I can talk about my favorite subject this year and last year.

Name _____ Class _____

Listen and fill in the missing words.



This year Amal likes _______.

Last year she liked ______.

This year Hashim likes ______.

Last year he liked ______.

Write about yourself.

My favorite subjects This year
Last year

Hints:
math, PE, science,
English, social studies,
history, art, language
(Arabic, English,
French, etc.)

Our family trip	
This year	
Last year	



Three Hints Quiz



Hint 1: It's a subject.

Hint 2: Sometimes you draw.

Hint 3: Sometimes you use colored pens or crayons.

A:

1.	My sister is in the s	econd grade this year		
	-	was in the e third grade this year		Hin fir:
	Last year Aisha is in the fourt	was in the th grade this year.	grade.	fo
	Last year Ali is in the fifth gr	was in the ade this year.	grade.	fif
	Last year Amal is in the sixth	was in the grade this year.	grade.	
	Last year	was in the	grade.	
1.	•	ou like most last year		-
- .		jou iii iust joui .		

Goal 21 • My School is Cool! Reading and Writing I can read the Rana Had a Little Lamb chant, rewrite it in the present tense, and present it with pictures.

Class

Hints:

was made

went had

followed

CD3 22	

Fill in the missing words with past tense verbs.
Then listen and check.

Rana Had a Little Lamb

Rana _____ a little lamb.

Its fleece _____ white as snow.

Everywhere that Rana ______,

The lamb _____ sure to go.

It _____ her to

school one day,

Which _____ against

the rules.

It _____ the children

laugh and play,

To see a lamb at school.





Three Hints Quiz



Hint 1: It's an animal.

Hint 2: It's the mother of a lamb.

Hint 3: It gives us wool.

A:

Goal 22 • I	My School	is Cool! R	eading and	d Writing
I can read an and present it		nglish Class F	Rules, make a	poster with
Name			Cla	ss
Vrite three		•		

	e home rules. What do your parents do or not to do?
tell you to d	·
tell you to d	do or not to do?

with pictures,

Three Hints Quiz



Hint 1: It's an animal.

Hint 2: It lives in the sea. Hint 3: It has eight legs.

Goal 23 • My School is Cool! Phonics I can say, read, and write words beginning with sc, sk, and sq. Name

Listen and circle the words you hear.



scarf skateboard

skate

square

Class

squid

squeeze

sky

scary

scan

skirt

Find the letters and write the words.

s e q r e t s u z s k r q i











- Fill in the missing words.
 - 1. If you want to make fresh orange juice, _____ some oranges.
 - 2. Your _____ is too long. You are going to step on it and fall.
 - 3. Sharks are very _____. I never want to see a real one.
- **Three Hints Quiz**




Hint 1: It's an animal.

Hint 2: It's big.

Hint 3: It gives us milk.

A:

\	I can read about someone's school and write about my own school Name Class
Ar	nswer the questions about your school.
1.	What's the name of your school?
2.	Where is it?
3.	Are there many classrooms in your school?
4.	How many students are there?
5.	How many students are in your class?
6.	Is there a library?
7.	Are there library rules?
	Can you write one library rule?
8.	Is there a large school yard?
9.	What do you do in the yard?
10.	Is there a "smart classroom" in your school?



Three Hints Quiz



Hint 1: It's a room.

Hint 2: There are many books.

Hint 3: You go there to read or study.

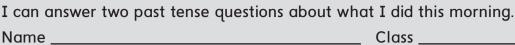
	Name Class
Lis	sten and match with the pictures.
1.	What should you do to live a healthy life?
	A: I should get up early
	B: I should go to bed early
2.	What should you do to live a healthy life?
	C: I shouldn't eat junk food
	D: I shouldn't play too many computer games
3.	What should you do to live a healthy life? e.
	E: I shouldn't watch too much TV
	F: I should do some exercise
	rite two things you should do and two things you ouldn't do to live a healthy life.
2	
۷.	
3.	

Hint 1: You shouldn't drink too much of it.

Hint 2: It tastes sweet, like candy. Hint 3: It usually has bubbles in it.

Goal 26 • A Healthy Life: Finding Out Time I can say if I live a healthy life or not. Name _ Class Read and practice. 1. I always do is 10 points. 2. I usually do is 8 points 3. I sometimes do is 5 points. 4. I usually don't is 2 points. 5. I never do is 0 points. Write your points. 1. I get up early. 2. I eat breakfast. 3. I go to bed early. 4. I brush my teeth. 5. I play outside with my friends.(6. I take a bath or shower. Listen and then write if you live a healthy life or not. Hello. I'm _____. Let me tell you about my healthy life. I got _____ points. I think I live a very / so-so healthy life. / I don't think I live a healthy life at all. From now on, I should and I shouldn't . That's all. **Three Hints Quiz** Hint 1: You sometimes eat it in the morning. Hint 2: You use it in cakes and other dishes. Hint 3: It's hard on the outside but it breaks easily.

Goal 27 • A Healthy Life: Grammar in Action Name_



- Listen and check (\checkmark) the correct box.
 - 1. Did you get up early this morning? Yes, I got up early this morning. No, I didn't get up early this morning.




2. Did you drink milk this morning? Yes, I drank milk this morning. No, I didn't drink milk this morning.



3. Did you eat breakfast this morning? Yes, I ate breakfast this morning. No, I didn't eat breakfast this morning.



4. Did you brush your teeth this morning? Yes, I brushed my teeth this morning. No, I didn't brush my teeth this morning.



Write two sentences about what you did this morning.

1.			

Three Hints Quiz



- Hint 1: It's a drink made from leaves.
- Hint 2: The color is brown.
- Hint 3: Some people drink it with milk and sugar.

Goal 28 • A Healthy Life: Grammar in Action

I can ask a partner or teacher two questions about what they did this morning.

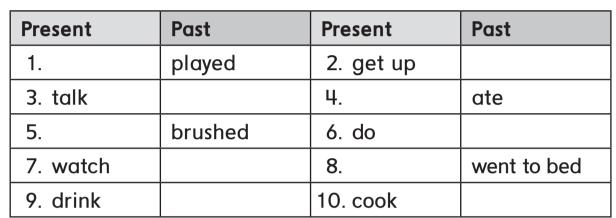
Name ______ Class _____

1	Write	two	questions	you want	to	ask your	partner.
							•

1.	Did	?

2. Did ______?

Listen and fill in the chart.



Read and match with the pictures.

- 1. I didn't get up early this morning. ___
- 2. I didn't eat breakfast this morning. ___
- 3. I didn't go to bed early.
- 4. I didn't watch TV at all last night. ___









Three Hints Quiz



Hint 1: It's a greeting.

Hint 2: You usually say it at night.

Hint 3: You say it before you go to bed.



Goal 29 • A Healthy Life: Reading and Writing

I can read and practice the Early to Bed chant by myself. Name _____ Class ___

CD3 30

Listen and fill in the missing words.

Early to Bed

_____ to bed

And _____ to rise,

Makes you

and _____.

Late to Bed

_____ to bed

And _____ to rise,

Makes you

and .

Hints:

wise

healthy (

early

wealthy



Hints:

tired

grumpy



sleepy



Three Hints Quiz



Hint 1: It's a person.

Hint 2: This person has a lot of money.

Hint 3: Maybe he or she lives in a big house.

A: A w_____ person.

Goal 30 • A Healthy Life: Reading and Writing

I can ask and answer questions about aches and give reasons.

Name _____ Class ____

Listen and match parts A and B.



Α	BECAUSE	В
He has a headache	because	she has a bad cold.
He has a stomachache	because	he ate a whole pizza by himself.
She has a toothache		I went to sleep very late last night.
She has an earache	:	he watched DVDs until very late last night.
I'm very tired		she never goes to the dentist.

Write and say what each person should or shouldn't do.

1.	He has	a h	neadache.	He	should	wear	glasses.
----	--------	-----	-----------	----	--------	------	----------

2. _____

3. _____

4.



Three Hints Quiz



Hint 1: It's a person.

Hint 2: This person works in the hospital. Hint 3: This person wears a white coat.

A: He is a _____.

Goal 31 • A Healthy L	ife: Phonics	
I can say, read, and write w	ords with <i>ur</i> and <i>ir</i> .	
Name	Class	
1 Listen and match. The	en write the words.	
CD3 32	1tur	tle
	2	

	F	 turtle
ur	ir	3 4
		5
		6

Read and fill in the missing words.

Story of a Horse from a Farm

A horse from a _____ asked a ____
bird in the _____, "Do you like corn?"

"Yes, I do," answered the purple _____.
And chirp, chirp, she _____.

Three Hints Quiz



Hint 1: It's a place.

Hint 2: There are trees and flowers.

Hint 3: Sometimes there are swings and slides.

Goal 32 • A Healthy Life: Phonics I can do a shopping dialogue with a partner. Name ______ Class _____ 1. scarf __ 2. belt __ 3. skirt __ 4. uniform __ 5. cardigan __ a. b. c. d. d. e.

6. T-shirt __ 7. shorts __ 8. trousers __ 9. sweater __ 10. warm hat __

Listen and fill in the missing words. Practice the dialogue.
Use the words in Exercise 1.

A:	Hello!	
B:		<u></u>
A:		
B:	Yes, please. I want	
A:	Which one?	Hinto
B:	Yes, thanks	Hints: This one?
A:	It's fifty SR.	Hi.
B:	Okay.	How much is it?
		Can I help you?

Three Hints Quiz



Hint 1: It's warm.

Hint 2: It's made from wool.

Hint 3: It has buttons at the front.

Goal 33 • Hanging Out in Town: Finding Out Time

I can tell a partner how to get to two places on the map.

Name

Class

Listen and fill in the missing words.




A:	Excuse me.	Where's the	·?	

B: Go straight, turn _____, and you'll find it on your

A: Is it far from here? B: It's only a few ______.

A: Thank you. B: You're welcome.

Say how to get there using the map. Start at the circle.



- 1. Where's the train station?
- 2. Where's the bus stop?
- 3. Where's the elementary school?

Three Hints Quiz



Hint 1: It's a store.

Hint 2: It's usually very big.

Hint 3: There are many kinds of food in the store.

Goal 34 • Hanging Out in Town: Finding Out Time I can give someone directions in my town when I'm asked. Name Class Listen and draw. C Α В D Draw a map from your house to your school, or to the nearest bus stop, train station, or convenience store.

1 Three Hints Quiz



Hint 1: There are usually a lot of children there.

Hint 2: The children are usually 1st to 6th graders.

Hint 3: There are teachers there, too.



Goal 35 • Hanging Out in Town: Grammar in Action

I can say six names of stores.

Name Class



Listen and match.

- 1. I'm going to the ___
- 2. You're going to the ___
- 3. He's going to the ___
- 4. She's going to the ___
- 5. We're going to the ___
- 6. They're going to the ___

Hints:



stationery store



candy store



DVD store



bakery



bookstore



flower store

Read and write the answers.

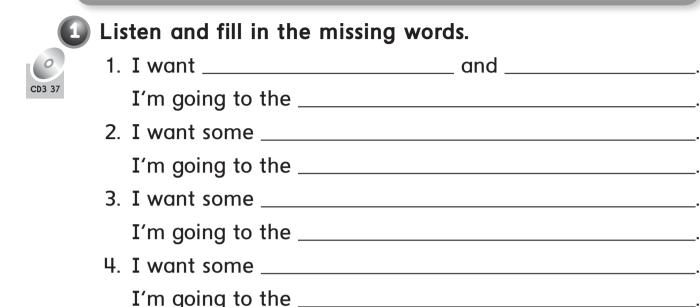
- 1. A _____ sells staplers and staples.
- 2. A _____ sells candy.
- 3. A _____ sells DVDs.
- 4. A _____ sells bread and cakes.
- 5. A _____ sells books.
- 6. A _____ sells flowers.

Three Hints Quiz



- Hint 1: It's a store.
- Hint 2: It usually smells very good.
- Hint 3: You can get fresh bread there.

Goal 36 • Hanging Out in Town: Grammar in Action I can say what I want and where I'm going to buy it. Name Class



I'm going to the ______.

6. I want some ______.

5. I want some _____

I'm going to the _____

Hints:



pens and pencils



magazines

chocolate



DVDs



bread

plants



- Listen again and practice the sentences.
- Three Hints Quiz



Hint 1: It's a restaurant.

Hint 2: It has drinks and some food.

Hint 3: It always has fries and burgers.



Goal 37 • Hanging Out in Town: Reading and Writing

I can read and chant the *There Was a Little Green House* chant.

Name _____ Class ____

Listen and practice.



There Was a Little Green House

There was a little green house,
And in the little green house,
There was a little brown house,
And in the little brown house,
There was a little yellow house,
And in the little yellow house,
There was a little white house,
And in the little white house,
There was a little red heart.



Change colors and say the chant.

silver, gold, black, beige, dark green, light orange, gray, bright pink

Three Hints Quiz



Hint 1: Everyone has one.

Hint 2: We can't live without it.

Hint 3: It moves blood around your body.

A: _____

Goal 38 • Hanging Out in Town: Reading and Writing I can write my own version of the There Was a Little Green House chant, add my own pictures, and present it. Name _______ Class ______

1	Change house to one of these	words	and	chant.
	There was a little green ,	11: 1-		
	And in the little green ,	Hints:		


There were three little brown ... And in the little brown ... ,

There were little yellow ...,
And in the little yellow ...,

There were little white ... ,

And in the little white ... ,

There were little red





Listen and fill in the missing words.

- 1. There's a _______near my house.
- 2. There are many ______ in my town.
- 3. There was a _______near our school when I was little.
- 4. There were many _____ in the street last night.

Three Hints Quiz



Hint	1:	It's	an	animal	with	big	jaws	and	sharp	teeth.
------	----	------	----	--------	------	-----	------	-----	-------	--------

Hint 2: It's usually very big.

Hint 3: It lives in water.

A :		

Goal 39 • Hanging Out in Town: Phonics I can say, read, and write words with u e (clever e) and ue.





1. tiss

Name

- 3. c ____ t ____
- 5. gl _____

- 2. bl
- 4. J ____ n ____
- 6. barbec _____

Class _

Read and match with the pictures.

- 1. barbecue
- 3. cube ____
- 5. cute

- 2. huge _____
- 4. tissue _____
- 6. glue _____



b.





d.













3 Three Hints Quiz



Hint 1: It comes in a small bottle or tube.

Hint 2: It has a strong smell.

Hint 3: You use it to fix or stick things.

A: _____

Goal 40 • Hanging Out in Town: Phonics I can read six signs in my town in English. Class Name Listen and match. Then practice. 1. No parking. ___ 2. Keep off the grass. ___ 3. No skateboards. 4. No bicycles. ___ 5. No shouting. ___ No Drinking 6. Library. ___ 7. Warning! Please switch off PLEASE DO NOT all cell phones. ___ LITTER 8. Please do not litter. h. 33 9. No eating. No drinking. ___ i. 10. No balls. ___ Write the names of the signs. Use the hints. 2. _____ 4. _____ 6.

Three Hints Quiz



Hints:

Hint 1: It's a sign.

Hint 2: It's usually red and white.

Hint 3: It means don't go!

A: _____

Goal 41 • My Dream Vacation: Finding Out Time I can say where I'm going, how long it takes, and what I'm going to do

on a trip. Name Class

Listen and practice.



- 1. I'm going to Istanbul. It takes about four hours to get there. I'm going sightseeing.
- 2. I'm going to Sydney. It takes about sixteen hours to get there. I'm going sailing.
- 3. I'm going to Vancouver. It takes about fifteen hours to get there. I'm going snowboarding.
- Make two travel plans, write, and say them.

Place:

Time it takes: 2 hours, 3 hours, 4 hours, 5 hours, 6 hours, 7 hours, 8 hours, 9 hours, 10 hours, 12 hours, 15 hours, 16 hours

Things to do: camping, sightseeing, fishing, sailing, skiing, diving, walking, shopping, snowboarding

Plan 1.			
Plan 2.			

Famous Places Quiz Circle the correct city.



- A: The Eiffel Tower is in ... London / Paris / Durban.
- B: The Burj Khalifa is in ... Berlin / Dubai / Qatar.
- C: The Kingdom Tower is in ... Sydney / Riyadh / Dammam.

Goal 42 • My Dream Vacation: Finding Out Time I can do a dialogue between a flight attendant and a customer with a partner.



Listen and practice the A part. Then listen again and practice the B part.

A: Good evening. What would you like to eat?

B: Hi. What do you have?

A: Beef or fish? Noodles or rice?

B: Beef and rice, please.

A: Here you go.

Name

B: Thank you.

A: You're welcome.



Class __

9	You	are	on	an	airplane.	Write	volir	answers
(4)	tou	are	OH	an	an prane.	vviile	your	diisweis.

1.	What would you like to drink?	Hints:
		orange juice, apple juice,
2.	What would you like to eat?	water, cola
		beef, fish, noodles, rice
3.	What are you going to drink after dinner?	•
		tea, coffee, juice, green tea

Missing Color Word Quiz



A: I'd like some _____ juice please.

B: I'd like some ______ tea please.

C: When you see a _____ light, you should stop.

Goal 43 • My Dream Vacation: Grammar in Action I can chant the Going To + Verb chant. Name Class



Listen and match with the pictures.

- 1. I'm going to visit the city of Abha in Asir.
- 2. You're going to watch camel races in Riyadh. ___
- 3. He's going to visit the Children's Art d. Show at the Kingdom Tower. ___
- 4. She's going to shop in Dubai. ___
- 5. We're going to go rock climbing in the Wadi Rum Reserve, in Jordan. __
- 6. They're going to eat traditional dishes in Lebanon. ___



- Little Red Riding Hood is going to visit
- The big bad wolf is going to Grandma's house _____ Little Red Riding Hood.
- 3. The wolf is going to try and _____ Little Red Riding Hood.



Opposites Quiz



A:	What's the	opposite of	up?	

B: What's the opposite of open?

C: What's the opposite of *hello*?

Listen and dra		
Najran	walk	traditional dishes
Dubai	see	along the sea
Riyadh	shop	the camel races
Sydney	watch	a famous museum
Jeddah	eat	some new computer games
Jizan	buy	for new clothes
Jordan	visit	the huge turtles near the bed
Lebanon	climb	up a big rock in the Wadi Rum Reserve
Oman	visit	the old town
what you want	-	to go to on your trip and
2.		

C: It's an animal. It says "Quack!"_

Goal 45 • My Dream Vacation: Reading and Writing

I can read the A Small and Beautiful World chant by myself. Name Class

Listen and fill in the missing words.



A Small and Beautiful World

An astronaut	floated k	у	Hint
In the	 •	sky.	bed whit
He saw a	and	world	d alight
With seas of		and clouds	of
As he	silently	y by	Hint vei
He	, I	why	floated
Some people		— •	wonde
And some pe	ople		
On that small	and bea	utiful world,	
With seas of	blue and	clouds of w	hite,
Shining in sunl	ight.		

Hint verbs: floated, thought, wonder, laugh, cry

Hint adjectives:

beautiful, blue,

white

dark, quiet, small,



- Read the chant.
- **Opposites Quiz**



- A: The opposite of dark is ______.
- B: The opposite of *quiet* is ______.
- C: The opposite of beautiful is _____

	Goal 46 • My Dream Vacation: Reading and Writing
7	I can write my own chant, add my own pictures, and present it with my opinion. Name Class
_	Nulle cluss
An	swer the questions.
1.	Why are you here?
	Because
2.	Why do you eat ice cream?
	Because
3.	Why are you holding your head?
Bro	nange the words and rewrite the chant <i>My Little other</i> . Use your imagination. You can write about meone else and give different reasons.
Bro	other. Use your imagination. You can write about
Bro	other. Use your imagination. You can write about
Bro	other. Use your imagination. You can write about
Breson	other. Use your imagination. You can write about
Breson	other. Use your imagination. You can write about meone else and give different reasons. issing Letter Quiz
Breson	other. Use your imagination. You can write about meone else and give different reasons.

7

Goal 47 • My Dream Vacation: Phonics

I can read different words by myself and use *too* or *enough* to say if something is the right or wrong size, price, etc.

Name _____ Class ____

1

Listen, find, and circle.

0	
CD3 48	

1. Sounds and Letters	2. Days
beautiful, clouds, seas, enough, interesting, silently, white, shining, barbecue, laughing, photo, square, scarf, squid	Sunday, Monday, Tuesday, Wednesday, Thursday, Friday, Saturday
3. Months	4. Pronouns
January, February, March, April, May, June, July, August, September, October, November, December	I, you, he, she, we, they mine, yours, his, hers, ours, theirs me, you, him, her, us, them

Write the missing words.

1.	January,	nuary,, March,	
	May,	, July,	, September,
		, November,	
2.		, Tuesday,	,
	Thursday,	, Saturday,	

Missing Letter Quiz



A: W e ____ s d a y

B: F e ___ ary

C: S e ___ _ m b e r

Goal 48 • My Dre	eam Vacation: Phonics	
I can read and write a short postcard from my trip.		
Name	Class	
Listen and read. Write your own	Saturday, December 16th Jeddah	

Dear Mark,
How are you? I'm in Saudi Arabia.
It took ten hours to fly here.
I'm having a great time.
I'm learning to ride. It's fantastic.
The desert is amazing!
See you soon,
Omar

Opposites Quiz

postcard. Draw

of your holiday.

some pictures



A: The opposite of *cold* is ____ ___.

C: The opposite of the beginning is the ____!